

# VISUAL COMMUNICATIONS Sofutions

The Exhibitors' Handbook® offers the best and widest range of visual communications solutions for corporate interiors, retail environments, tradeshows and events.

Our collection includes portable displays, light boxes, outdoor displays, fabric structures, exhibit kits and more!



#### SYMBOL KEY



product made in North America



economy product



standard product



premium product



recyclable product (does not include graphic)



product comes with a carry bag or case



ental product



new product

#### WARRANTY KEY



lifetime limited warranty (frame)



5 year limited warranty (frame)



1 year limited warranty (frame)



90 day limited warranty (frame)



graphics limited 1 year warranty (indoor products)



graphics limited 6 month warranty (outdoor & table throw products)



## Portable Displays & Systems

| •         |   |
|-----------|---|
| 06        | BANNERS  BANNER STANDS & SYSTEMS RETRACTABLE   TELESCOPIC   SPRING BACK       |
| 16        | FABRIC BANNERS & LIGHT BOXES FORMULATE®   VECTOR FRAME™                       |
| 20        | HANGING & WALL MOUNTED DISPLAYS HANGING BANNERS   VECTOR FRAME™ EDGE   TRAPPA |
| 24        | OUTDOOR DISPLAYS TENTS   FLAGS   SIGNS  |
| <b>36</b> | TABLE THROWS & RUNNERS  |
| 38        | FOLDING PANEL TABLETOP DISPLAYS   |
| 40        | EXPANDING DISPLAY SYSTEMS HOPUP™ TENSION FABRIC DISPLAYS                      |
| 46        | EMBRACE™ PUSH-FIT SEG FABRIC DISPLAYS   |
| <b>52</b> | XCLAIM™ FABRIC POPUP DISPLAYS   |
|           |   |

COYOTE™ POPUP DISPLAY SYSTEMS



### Fabric Displays & Structures

MODULATE® MAGNETIC
BANNERS | 10', 20' 30' RECONFIGURABLE KITS

FORMULATE® ESSENTIAL BANNERS | TABLETOP DISPLAYS | 8' & 10' DISPLAYS

FORMULATE MASTER
TABLETOP DISPLAYS | 8', 10', 20' DISPLAYS | ACCENTS

FORMULATE DESIGNER SERIES 10', 20' 30' KITS

**90** FORMULATE FUSION 20' X 20' ISLAND KITS

FORMULATE HANGING &
ARCHITECTURAL STRUCTURES
HANGING SIGNS | TOWERS | ARCHES | CONFERENCE WALLS



### Modular Exhibit Systems

108 HYBRID PROTM MODULAR DISPLAYS 10', 20' & ISLAND KITS

VECTOR FRAME™ MODULAR DISPLAYS
BANNERS | 10', 20' KITS | HANGING LIGHT BOXES | TOWERS | ACCENTS

ORBITAL EXPRESSTM TRUSS DISPLAYS
10', 20' & ISLANDS KITS | ACCENTS

Accerts & Accessories

142 COUNTERS

144 INFO CENTERS
TABLET STANDS | KIOSKS | SIGNS STANDS | LITERATURE RACKS

151 LIGHTING

**153** CASES



Banner Stands | Standard Retractable

#### **BLADE LITE**

### Superior Style and value!
















- toolless quick rail combines the ease of a snap rail with the reassurance of an adhesive fixing
- weighted base for stability
- adjustable leveling feet
- 400mm features 4-piece pole, all other sizes feature hybrid bungee/telescopic pole.

| code          | width  | height       | assembled dimensions           |
|---------------|--------|--------------|--------------------------------|
| BLD-LT-400-1  | 15.75" | 69.375"      | <u></u>                        |
| BLD-LT-600-1  | 23.5"  | 69" - 83.25" | <u>⊚</u> 25.5"w x 86"h x 8.6"d |
| BLD-LT-800-1  | 31.5"  | 60" - 83.25" | <u>⊚</u> 33.5"w x 86"h x 8.6"d |
| BLD-LT-850-1  | 33.5"  | 60" - 83.25" | <u>⊚</u> 35.4"w x 86"h x 8.6"d |
| BLD-LT-920-1  | 36"    | 60" - 83.25" | <u>⊚</u> 38"w x 86"h x 8.6"d   |
| BLD-LT-1000-1 | 39.25" | 60" - 83.25" | (a)_ 41.3"w x 86"h x 8.6"d     |
| BLD-LT-1200-1 | 47.25" | 60" - 83.25" | <u>⊚</u> 49"w x 86"h x 8.6"d   |
| BLD-LT-1500-1 | 59"    | 60" - 83.25" | <u>⊚</u> 61"w x 86"h x 8.6"d   |
|               |        |              |                                |





BLADE LITE



hybrid bungee/telescopic pole for easy assembly



comes with carry bag with inner protective foam padding



illuminate your graphic with optional LED lighting LUM-LED3-ORL-B

#### **ORIENT 1**











- graphic materials: vinyl, premium fabric, supreme melinex
- anodized silver or black base options
- toolless quick rail combines the ease of a snap rail with the reassurance of an adhesive fixing


- hybrid bungee/telescopic pole

| width | height                  | assembled dimensions   |
|-------|-------------------------|--|
| 31.5" | 60.5" - 83.25"          | <u>⊚</u> 32.68"w x 84.75"h x 7.08"d                                  |
| 33.5" | 60.5" - 83.25"          | (a)_ 34.65"w x 86"h x 7.08"d   |
| 35.5" | 60.5" - 83.25"          | (a)_ 37.49"w x 84.75"h x 7.08"d                                      |
| 39.5" | 60.5" - 83.25"          | (a) 40.55"w x 84.75"h x 7.08"d                                       |
|       | 31.5"<br>33.5"<br>35.5" | 31.5" 60.5" - 83.25"<br>33.5" 60.5" - 83.25"<br>35.5" 60.5" - 83.25" |





silver or black base options!



# choose from viryl, premium fabric or supreme melinex graphic material!

#### **ORIENT 2**

















- graphic materials: vinyl, premium fabric, supreme melinex
- anodized silver base
- toolless quick rail combines the ease of a snap rail with the reassurance of an adhesive fixing
- molded end caps
- hybrid bungee/telescopic pole

| code            | width | height         | assembled dimensions                  |
|-----------------|-------|----------------|---------------------------------------|
| ONT-800-DBL-S-4 | 31.5" | 60.5" - 83.25" | <u>ெ</u> 32.68"w x 84.75"h x 7.28"d   |
| ONT-920-DBL-S-4 | 35.5" | 60.5" - 83.25" | <u>ര</u> ് 37.49"w x 84.75"h x 7.28"d |

#### ORIENT ORGANIC















- graphic materials: vinyl, premium fabric, supreme melinex
- maple woodgrain base finish
- toolless quick rail combines the ease of a snap rail with the reassurance of an adhesive fixing
- plastic end caps
- adjustable feet on base
- hybrid bungee/telescopic pole

| code       | width | height         | assembled dimensions                     |
|------------|-------|----------------|--|
| ONT-850-DW | 33.5" | 60.5" - 83.25" | <u>ெ</u> 35"w x 63.5" - 88.25"h x 7.25"d |

#### **ROLLUP**
















- graphic materials: vinyl, premium fabric, supreme melinex
- black finish
- premium grip rail
- adjustable feet on base
- bungee pole

| code    | width | height | assembled dimensions |
|---------|-------|--------|----------------------|
| RU-S1-4 | 34.5" | 84.5"  | <u></u>              |

#### CONTENDER



















- graphic materials: vinyl, premium fabric, supreme melinex
- swivel-out foot
- silver or black base options
- laser cut steel ends & 3-piece pole

| code      | width | height       | assembled dimensions              |
|-----------|-------|--------------|-----------------------------------|
| CN-24-S/B | 23.5" | 77.5" - 105" | (a) 24.5"w x 77.5" - 105"h x 16"d |
| CN-30-S/B | 29.5" | 77.5" - 105" | (a) 30.5"w x 77.5" - 105"h x 16"d |
| CN-36-S/B | 35.5" | 77.5" - 105" | (a) 36.5"w x 77.5" - 105"h x 16"d |
| CN-48-B   | 47.5" | 77.5" - 105" | (a) 48.5"w x 77.5" - 105"h x 16"d |

#### **PACIFIC**













- graphic materials: vinyl, premium fabric, supreme melinex
- anodized silver base
- molded end caps
- swivel-out foot
- 3-piece bungee pole

| code         | width  | height | assembled dimensions                  |
|--------------|--------|--------|---------------------------------------|
| PAC-800-S-2  | 31.5"  | 83.75" | (a) 32.5"w x 86.25"h x 16"d           |
| PAC-920-S-2  | 35.5"  | 83.75" | (a) 37.49"w x 84.75"h x 7.28"d        |
| PAC-1000-S-2 | 39.25" | 83.75" | <u>ര</u> ൂ 37.49"w x 84.75"h x 7.28"d |













- graphic materials: vinyl, premium fabric, supreme melinex
- anodized silver base
- snap top graphic rail
- hybrid bungee/telescopic pole

| code       | width | height      | assembled dimensions          |
|------------|-------|-------------|-------------------------------|
| MRLN-850-2 | 33.5" | 60.5" - 88" | ்_ 32.68"w x 84.75"h x 7.28"d |

#### **ILLUMISTAND**















- graphic materials: vinyl, premium fabric, supreme melinex
- anodized silver base with gray molded endcaps
- LED lights in base shine upwards to illuminate graphics, UL/  $\,$  CE certified
- graphics (2) printed on backlit banner film for optimal glow
- bungee pole with graphic slider
- comes with a premium padded carry bag with strap

| code        | width | height | assembled dimensions |  |
|-------------|-------|--------|----------------------|--|
| ILLUM-800-1 | 31"   | 78"    |                      |  |

#### **ADVANCE**















- graphic materials: vinyl, premium fabric, supreme melinex
- graphic tensioner
- integrated pole storage
- interchangeable graphic cassette
- telescopic pole

| code      | width | height         | assembled dimensions                 |
|-----------|-------|----------------|--------------------------------------|
| ADV-800-S | 31.5" | 29.5" - 83.35" | ്രൂ 34.25"w x 31.5" - 87"h x 11.61"d |

#### BARRACUDA















- graphic materials: vinyl, premium fabric, supreme melinex
- anodized silver base
- toolless quick rail
- graphic tensioner
- adjustable feet on base
- hybrid bungee/telescopic pole

| code         | width  | height      | assembled dimensions                    |
|--------------|--------|-------------|---|
| BCD-600-S-1  | 23.5"  | 66.5" - 83" | (a) 26″w x 69″ - 85.75″h x 7.87″d       |
| BCD-800-S-1  | 31.5"  | 60" - 83"   | (a) 33.75"w x 62.75" - 85.75"h x 7.87"d |
| BCD-850-S-1  | 33.5"  | 60" - 83"   | (a) 35.5"w x 62.75" - 85.75"h x 7.87"d  |
| BCD-920-S-1  | 35.5"  | 60" - 83"   | (a) 38.58"w x 62.75" - 85.75"h x 7.87"d |
| BCD-1200-S-1 | 47.25" | 60" - 83"   | (a) 49.5"w x 62.75" - 85.75"h x 7.87"d  |

#### **IMAGINE**

















- graphic materials: vinyl, premium fabric, supreme melinex
- graphic tensioner
- integrated pole storage
- interchangeable graphic cassette
- telescopic pole with premium grip rail

| code      | width | height         | assembled dimensions               |
|-----------|-------|----------------|------------------------------------|
| IMG-800-S | 31.5" | 30.5" - 83.35" | (a) 34.25"w x 31.5" - 87"h x 8.5"d |
| IMG-850-S | 33.5" | 30.5" - 83.35" | (a) 36.25"w x 30.5" - 87"h x 8.5"d |

#### MOSQUITO

### Wide range of size options!
















- anodized silver or black base options (800mm only)
- swivel feet & snap-top graphic rail
- 400mm unit has 4-piece pole; 600mm, 800mm, 850mm and 920mm units have one bungee pole, 1200mm and 1500mm have two bungee poles

| code                   | width  | height         | assembled dimensions                 |
|------------------------|--------|----------------|--------------------------------------|
| MSQT-400               | 15.75" | 15.25" - 62.5" | (i)_ 16.68"w x 66.43"h x 11.5"d      |
| MSQT-600               | 23.5"  | 78.5"          | <u>ര</u> _ 24.5"w x 82.87"h x 11.5"d |
| MSQT-800<br>MSQT-800-B | 31.5"  | 78.5"          | <u>ര</u> ൂ 32″w x 82.87″h x 11.2″d   |
| MSQT-850               | 33.5"  | 78.5"          | <u>ெ</u> 34.43"w x 82.87"h x 11.5"d  |
| MSQT-920               | 36"    | 78.5"          | <u>ெ</u> 36.87"w x 82.87"h x 11.5"d  |
| MSQT-1200              | 47.25" | 78.5"          | <u>ெ</u> 48.25"w x 82.87"h x 11.2"d  |
| MSQT-1500              | 59"    | 78.5"          | <u></u> 59.5"w × 82.87"h × 11.2"d    |








hybrid bungee/telescopic pole for easy assembly



comes with carry bag with inner protective foam padding



black base option available for Mosquito 800

#### **GIANT MOSQUITO**



- graphic materials: vinyl, premium fabric, supreme melinex
- anodized silver base
- swivel feet
- snap top graphic rail
- adjustable telescopic pole
- heavy duty, weighted stand

| code             | width | height     | assembled dimensions             |
|------------------|-------|------------|----------------------------------|
| MSQT-GIANT-920-S | 36"   | 68" - 122" | (a) 37"w x 72" - 125"h x 15.75"d |

#### **DRAGON FLY**



- graphic materials: vinyl, premium fabric, supreme melinex
- snap top graphic rail
- swivel feet
- 3-piece bungee pole
- new base

| code         | width  | height | assembled dimensions                |
|--------------|--------|--------|-------------------------------------|
| DRAGON-FLY-1 | 33.25" | 79"    | <u>ര</u> ് 34.25"w x 83"h x 15.75"d |

#### MOSQUITO LITE















- graphic materials: vinyl, premium fabric, supreme melinex
- standard graphic height = 78.5"
- anodized silver base
- swivel foot
- snap top graphic rail
- 3-niece hungee pole

| code        | width | height | assembled dimensions         |
|-------------|-------|--------|------------------------------|
| MSQT-LT-800 | 31.5" | 78.5"  | ്രൂ 32.17″w x 82.28″h x 14″d |

#### QUICKSTAND











- graphic materials: vinyl, premium fabric, supreme melinex
- anodized silver base
- kit includes 1 Mosquito 800 banner stand, 1 OCB-2 banner stand case, and 1 Slimline LED Spot Light
- swivel feet
- snap top graphic rail
- 3-piece bungee pole

| code       | width | height | assembled dimensions             |
|------------|-------|--------|----------------------------------|
| QWK-STND-S | 31.5" | 78.5"  | <u>ெ</u> 32"w x 82.87"h x 11.2"d |

#### **PHOENIX**



- graphic materials: vinyl, premium fabric, supreme melinex
- anodized silver base
- swivel feet
- snap top graphic rail
- 3-piece bungee pole

| code      | width | height | assembled dimensions                |
|-----------|-------|--------|-------------------------------------|
| PHX-850-S | 33.5" | 79"    | <u>ெ</u> 34.65"w x 81.5"h x 13.78"d |

#### **BREEZE**



- graphic materials: vinyl, premium fabric, supreme melinex
- retractable tabletop banner stand
- anodized silver base
- ideal for promotional use

| code     | width  | height | assembled dimensions |
|----------|--------|--------|----------------------|
| BREZ-1-S | 8.375" | 11.75" |                      |
| BREZ-2-S | 11"    | 17"    | (i)                  |

#### PHOENIX MINI



- graphic materials: vinyl, premium fabric, supreme melinex
- anodized silver base
- 2-piece pole & optional extenders for added height
- comes complete with carry bag
- tabletop or skinny full-height banner stand

| code         | width | height options | assembled dimensions              |  |
|--------------|-------|----------------|-----------------------------------|--|
| PHX-400-S    | 15.5" | 16.5", 31.5"   | <u></u> 17″w x 34.25″h x 4.88″d   |  |
| PHX-400-S-2P | 15.5" | 47.25", 63"    | <u>ര</u> _ 17"w x 65.5"h x 4.88"d |  |

#### **STELLAR**











- graphic materials: vinyl, premium fabric, supreme melinex
- retractable tabletop banner stand
- injection molded/white plastic base
- ideal for promotional use

| code       | width | height | assembled dimensions       |
|------------|-------|--------|----------------------------|
| STLLR-LTR  | 8.5"  | 11"    |                            |
| STLLR-TBLD | 11"   | 17"    | (a) 11.6"w x 17.75"h x 3"d |

#### **PEGASUS SUPREME**











- graphic materials: display poly or oxford fabric
- single or double-sided graphics
- linking connectors attach multiple units together
- telescopic poles for adjustable graphic width and height

| code       | width          | height        | assembled dimensions                               |
|------------|----------------|---------------|--|
| PGSUS3-S/B | 63.5" - 117.5" | 82.75" - 119" | ்று 70.63" - 125.43"w x 82.09" - 123.66"h x 25.6"d |



#### PEGASUS STANDARD











- graphic materials: display poly or oxford fabric
- linking connectors attach multiple units together
- telescopic poles for adjustable graphic width and height

| code       | width       | height         | assembled dimensions                               |
|------------|-------------|----------------|--|
| PGSUS2-S/B | 51.5" - 94" | 67.75" - 96.5" | (a) 58.66" - 102.36" w x 70.87" - 100.2"h x 25.6"d |

#### PEGASUS LINKING KIT















- linking connectors attach multiple Pegasus units together
- extension kit includes 2 horizontal poles, 1 vertical pole, pole locks, 2 linking connectors & 1 foot

| code           | width          | height         | assembled dimensions                                |
|----------------|----------------|----------------|---|
| PGSUS3-EXT-S/B | 63.5" - 117.5" | 82.75" - 119"  | (O)_ 70.63" - 125.43"w x 82.09" - 123.66"h x 25.6"d |
| PGSUS2-EXT-S/B | 51.5" - 94"    | 67.75" - 96.5" | 58.66" - 102.36"w x 70.87" - 100.2"h x 25.6"d       |

#### TRIO 2













- graphic materials: vinyl, premium fabric, supreme melinex
- tri-pod banner stand
- hardware supports your choice of one or two graphics
- snap top rails make for easy graphic replacements
- hybrid bungee-telescoping pole
- quick and easy to set-up

| code   | width        | height      | assembled dimensions                                 |
|--------|--------------|-------------|--|
| TRIO-2 | 31.5" or 36" | 51.5" - 76" | <u>ெ</u> 31.5" - 36.25"w x 58.5" - 82.75"h x 19.25"d |

#### LIGHTNING















- graphic materials: vinyl or supreme melinex
- snap-lock graphic rails
- lightweight aluminum components
- 3-piece bungee pole
- includes carry bag

| code | width | height | assembled dimensions |
|------|-------|--------|----------------------|
| LTNG | 31"   | 77"    |                      |













- graphic material: vinyl
- tabletop tension banner stand
- adhesive rail
- anodized silver finish
- hardware and graphics pack into and ship in one tube

| code   | width | height options | assembled dimensions               |  |
|--------|-------|----------------|------------------------------------|--|
| L-MINI | 14.5" | 26.88"         | <u>ര</u> _ 14.25"w x 26.88"h x 6"d |  |

#### X-TEND









- graphic material: vinyl
- x frame banner stand
- durable black fiberglass arms
- #2 grommets in corners
- basic carry bag included

| code     | width  | height | assembled dimensions              |
|----------|--------|--------|-----------------------------------|
| X-TEND-1 | 23.63" | 63"    | @_ 23.62"w x 63"h x 24"d          |
| X-TEND-2 | 27.5"  | 70.88" | <u>ெ</u> 27.56"w x 70.87"h x 24"d |
| X-TEND-3 | 31.5"  | 70.88" | ്രൂ 31.5"w x 70.87"h x 24"d       |
| X-TEND-4 | 31.5"  | 78.25" | <u>ெ</u> 31.5"w x 78.75"h x 24"d  |
| X-TEND-5 | 33.5"  | 78.25" | (a) 33.75″w x 80.25″h x 27″d      |





easy-to-assemble, lightweight x-frame!

# Fabric Banner Displays

Formulate® Essential banner displays feature basic tubular frames coupled with pillowcase fabric graphics. The economy tube frames come with a one year limited warranty. Simply pull the graphic over the frame.





bungee corded poles allow for simple assembly



easy-to-apply pillowcase

#### **FORMULATE ESSENTIAL BANNERS**

- standard depth = 14.75"
- offered in seven widths
- straight aluminum tube frame
- bungee cords for easy assembly
- sturdy feet anchor the display
- comes with single or double-sided pillowcase fabric graphic
- comes with carry bag

| code            | width  | height | assembled dimensions          |
|-----------------|--------|--------|-------------------------------|
| FMLT-E-S-600-2  | 23.5"  | 91.63" | (a) 25"w x 92"h x 15"d        |
| FMLT-E-S-800-2  | 31.5"  | 91.63" | <u>⊚</u> 33"w x 92"h x 15"d   |
| FMLT-E-S-850-2  | 33.5"  | 91.63" | <u>⊚</u> 35"w x 92"h x 15"d   |
| FMLT-E-S-920-2  | 36.5"  | 91.63" | (a) 37.75"w x 92"h x 15"d     |
| FMLT-E-S-1000-2 | 39.5"  | 91.63" | (a) 40.9"w x 92"h x 15"d      |
| FMLT-E-S-1200-2 | 47.25" | 91.63" | (a) 48.75"w x 92"h x 15"d     |
| FMLT-E-S-1500-2 | 59"    | 91.63" | <u>ெ</u> 60.5"w x 92"h x 15"d |

#### comes with height extender



16





LED light strips attach with clamps



easy-to-apply pillowcase

#### **FORMULATE ESSENTIAL BACKLIT**

- standard height = 78.75"h
- height with extension kit = 93.5"h
- standard depth = 12.5"d
- straight aluminum tube frame
- rounded corners
- bungee cords for easy assembly
- LED light strips attach with clamps to top and
- comes with carry bag

| code           | width  | assembled dimensions                   |
|----------------|--------|--|
| FMLT-E-BL-1100 | 50.75" | (a) 43.25″w x 78.75″ - 93.5″h x 12.5″d |







# Fabric Garners & Backwalls








#### Illuminate and draw attention!

### FORMULATE MASTER BACKLIT BACKWALLS

- offered in 3', 5' & 8' widths, all 8'h
- tube frames feature spigot assembly
- LED light curtains attach to the frame
- pillowcase fabric graphic slips over frame
- ships in OCE-2 case

| name           | code           | assembled dimensions              |
|----------------|----------------|-----------------------------------|
| 3' Backlit kit | FMLT-BL-WS3-01 | ്ര_ 34.69"w x 92"h x 25.59"d      |
| 5' Backlit kit | FMLT-BL-WS5-01 | <u>(</u> 61.75"w x 92"h x 26.63"d |
| 8' Backlit kit | FMLT-BL-WS8-01 | <u>ര</u> ്_ 90"w x 92"h x 26.63"d |





high-powered internal magnets for connection of frames

### MODULATE MAGNETIC MIX & MATCH BANNERS

- toolless assembly
- magnetic frames allow for customized configurations of banners & backwalls
- aluminum tube frames connect with snap buttons and all units come with easy-to-use twist-lock feet
- pillowcase fabric graphics slip over frame

| size/name | code            | assembled dimensions             |
|-----------|-----------------|----------------------------------|
| Banner 1  | MOD-FRM-01-M-TL | ்டு 60"w x 96"h x 19"d           |
| Banner 2  | MOD-FRM-02-M-TL | ்டு 60"w x 96"h x 19.3"d         |
| Banner 3  | MOD-FRM-03-M-TL | ் 35"w x 96"h x 17.72"d          |
| Banner 4  | MOD-FRM-04-M-TL | ் 35"w x 96"h x 17.72"d          |
| Banner 5  | MOD-FRM-05-M-TL | ்டி 112.58"w x 92.36"h x 31.23"d |
| Banner 6  | MOD-FRM-06-M-TL | (a) 45.74"w x 96"h x 17.72"d     |
| Banner 7  | MOD-FRM-07-M-TL | (a) 90.78″w x 92″h x 17.72″d     |
| Banner 8  | MOD-FRM-08-M-TL | (a) 46.7" w x 92"h x 17.72"d     |
| Banner 9  | MOD-FRM-09-M-TL | (a) 66.74″w x 96″h x 17.72″d     |
| Banner 10 | MOD-FRM-10-M-TL | (a) 32.74"w x 96"h x 17.72"d     |
| Banner 11 | MOD-FRM-11-M-TL | (a) 43.74"w x 92"h x 17.72"d     |
| Banner 12 | MOD-FRM-12-M-TL | (a) 96.34"w x 48.39"h x 17.72"d  |
| Banner 13 | MOD-FRM-13-M-TL | (a) 48.74"w x 96"h x 17.72"d     |
| Banner 14 | MOD-FRM-14-M-TL | (a) 96.7″w x 96″h x 17.7″d       |



magnetized connection






# Eye-catching light boxes

#### VECTOR FRAME ESSENTIAL LIGHT BOXES

These sophisticated light boxes have superior aesthetic and assembly qualities and require no tools for assembly! Simply slide each frame piece together, apply the push-fit fabric graphics and plug in. LED lighting comes pre-attached to the frame and swivel lock feet give added stability. These displays are ideal for retail, interior and event environments.





frame easily assembles



lights come preattached to the frame



easy-to-apply push-fit graphics

#### Details

- light boxes feature sleek, scratch-resistant white aluminum frames with swivel feet
- LED light strips are pre-attached to the top and bottom of the frame
- includes choice of single or double-sided push-fit INTENSITY backlit fabric graphic
- includes 6' power cord
- comes with reusable cardboard box with handle
- easy to assemble

# perfect for retail stores, airports, restaurants and more!

#### Size Options

| name         | code           | graphic<br>width | graphic<br>height | assembled dimensions                 |
|--------------|----------------|------------------|-------------------|--------------------------------------|
| Rectangle 01 | VF-ESS-LB-R-01 | 33.88"           | 71.88"            | <u>ര</u> ്_ 36"w x 72.75"h x 15.75"d |
| Rectangle 02 | VF-ESS-LB-R-02 | 35.88"           | 95.88"            | <u>ര</u> ് 36"w x 96.75"h x 15.75"d  |
| Rectangle 03 | VF-ESS-LB-R-03 | 47.88"           | 71.88"            | <u>ര</u> _ 48"w x 72.75"h x 15.75"d  |
| Rectangle 04 | VF-ESS-LB-R-04 | 47.88"           | 95.88"            | <u></u>                              |
| Square 01    | VF-ESS-LB-S-01 | 95.88"           | 95.88"            | <u>ெ</u> 96"w x 96.75"h x 15.75"d    |
| Rectangle 05 | VF-ESS-LB-R-05 | 119.88"          | 95.88"            | <u>ெ</u> 120"w x 96.75"h x 15.75"d   |
| Rectangle 06 | VF-ESS-LB-R-06 | 244.13"          | 100.5"            | <u></u>                              |







# Illuminating & Striking


#### **VECTOR FRAME MASTER LIGHT BOXES & BANNERS**

#### Details

- banners feature 2" aluminum extrusion frames and push-fit silicone-edge fabric graphics
- light boxes feature 4" aluminum extrusion frames with new & improved LED edge lighting & push-fit INTENSITY backlit fabric graphics
- single and double-sided graphics offered
- come in OCE, OCS, OCH or OCL hard shipping cases

#### Size Options

| name         | code                  | graphic<br>width | graphic<br>height | assembled dimensions                    |
|--------------|-----------------------|------------------|-------------------|---|
| Rectangle 01 | VF-R-01<br>VF-LB-R-01 | 35.31"           | 47.125"           | ்து 36.3"w x 47.49"h x 19.69"d          |
| Rectangle 02 | VF-R-02<br>VF-LB-R-02 | 35.31"           | 70.75"            | (O)_ 36.3"w x 71.12"h x 19.69"d         |
| Rectangle 03 | VF-R-03<br>VF-LB-R-03 | 47.125"          | 70.75"            | (a) 48.11″w x 71.12″h x 19.69″d         |
| Rectangle 04 | VF-R-04<br>VF-LB-R-04 | 47.125"          | 94.375"           | ⊙_ 48.11"w × 94.74"h × 19.69"d          |
| Rectangle 05 | VF-R-05<br>VF-LB-R-05 | 118"             | 94.375"           | (a) 118.98"w x 94.74"h x 19.69"d        |
| Rectangle 06 | VF-R-06<br>VF-LB-R-06 | 35.68"           | 94.38"            | <u>ര</u> _ 35.7"w x 94.74"h x 19.69"d   |
| Rectangle 07 | VF-R-07<br>VF-LB-R-07 | 236.13"          | 94.38"            | <u>ര</u> _ 236.5"w x 94.74"h x 19.69"d  |
| Rectangle 08 | VF-R-08<br>VF-LB-R-08 | 355.19"          | 94.38"            | <u>ര</u> _ 355.19"w x 94.74"h x 19.69"d |
| Square 01    | VF-S-01<br>VF-LB-S-01 | 35.31"           | 35.31"            | <u>ര</u> _ 36.3"w x 35.68"h x 19.69"d   |
| Square 02    | VF-S-02<br>VF-LB-S-02 | 47.125"          | 47.125"           | (O)_ 48.11"w × 47.49"h × 19.69"d        |
| Square 03    | VF-S-03<br>VF-LB-S-03 | 70.75"           | 70.75"            | <u>ര</u> _ 71.73"w x 71.12"h x 19.69"d  |
| Square 04    | VF-S-04<br>VF-LB-S-04 | 94.375"          | 94.375"           | <u>ര</u> ്_ 95.35"w x 94.74"h x 19.69"d |



#### **CURVED BANNERS**



01 Curved Rectangle VF-CR-01 39.33"w x 94.74"h x 19.69"d



02 Curved Rectangle VF-CR-02 56.75"w x 94.74"h x 19.49"d





03 Curved Rectangle VF-CR-03 67.99"w x 94.74"h x 18.75"d









indoor and outdoor



# Captivating & Durable

Hanging banners are ideal for promoting events, advertising or branding in any indoor or outdoor environment.

Banners are available in custom sizes ranging from minimum 2' wide/high to maximum 10' wide/high.

Choose from several finishing options described below.

### indoor borners



13 OZ. VINYL SINGLE-SIDED

Durable and lightweight

### outdoor borners



8 OZ. MESH VINYL SINGLE-SIDED

Banners allow wind to stream through for durability.



FABRIC SINGLE-SIDED

Choice of Display Poly or Oxford fabric



13 OZ. SCRIM VINYL SINGLE-SIDED & 18 OZ. SCRIM VINYL SINGLE & DOUBLE-SIDED

Durable and weather-resistant, scrim hanging banners are ideal for long-term outdoor use.

Offered in a wide selection of sizes, materials and styles to fit your advertising needs!



6.5 OZ. OUTDOOR CANVAS SINGLE-SIDED

Water and UV resistant

# INDOOR FINISHING STYLES OUTDOOR FINISHING STYLES no finishing hem only hem & rope & 3" pole pocket (scrim) hem only hem & rope & 3" pole pocket (scrim) hem only #3 grommet #3 grommet pocket

# Wall Mounted Poster Frames

Trappa Snap frames snap open from the front to allow quick and easy graphic changes. No tools are required. Comes standard with clear protective lenses, fully assembled and ready to hang.

TRAPPA™ POSTER FRAME

- black or silver anodized finish with precision mitered corners
- spring loaded aluminum extrusions mounted to a
- Trappa Frame edges snap open from the front to allow quick and easy graphic changes with no
- available in a wide range of standard sizes & includes a clear anti-glare lens
- custom sizes also offered

| code        | insert size  | assembled dimensions       |
|-------------|--------------|----------------------------|
| TRP2-1-S/B  | 8.5"w x 11"h | <u>ெ</u> 9.75"w x 12.25"h  |
| TRP2-2-S/B  | 11"w x 14"h  | <u>⊚</u> 12.25"w x 15.25"h |
| TRP2-11-S/B | 11"w x 17"h  | <u>ெ</u> 12.25"w x 18.25"h |
| TRP2-12-S/B | 12"w x 18"h  | <u>ெ</u> 13.25"w x 19.25"h |
| TRP2-4-S/B  | 16"w x 20"h  | <u>ெ</u> 17.25"w x 21.25"h |
| TRP2-5-S/B  | 20"w x 24"h  | <u>ெ</u> 21.25"w x 25.25"h |

| code        | insert size | assembled dimensions         |
|-------------|-------------|------------------------------|
| TRP2-6-S/B  | 24"w x 36"h | <u>൫</u> 25.25"w x 37.25"h   |
| TRP2-7-S/B  | 22"w x 28"h | <u>ര</u> 23.25"w x 29.25"h   |
| TRP2-8-S/B  | 24"w x 30"h | <u>൫</u> _ 25.25"w x 31.25"h |
| TRP2-9-S/B  | 30"w x 40"h | <u>ര</u> ് 31.25"w x 41.25"h |
| TRP2-10-S/B | 18"w x 24"h | <u>⊚</u> 19.25"w x 25.25"h   |

#### POSTER SNAPPER



- adjustable hanging clips slide along the top rail to match desired spacing
- hanging clips feature both top opening for clear nylon line mount, and recessed pocket for S-hook suspension
- rails snap open and shut for quick graphic changes
- clean, simple, elegant look
- comes in 4 different standard widths: 24", 30", 36", 48"
- custom cut width available up to 60'





- only 1" thick (single-sided only)
- 50,000 hour bulb life
- evenly distributed light via LED diffuser panel
- snap frames allow easy graphic changes
- wall mounting hardware
- power supply with 78" cord
- must ship freight

| name         | width | height | code          | assembled dimensions               |
|--------------|-------|--------|---------------|------------------------------------|
| Light box 03 | 24"   | 36"    | LED-SNAP-03-2 | (a) 25.75″w x 37.75″h x 1.1″d      |
| Light box 04 | 30"   | 40"    | LED-SNAP-04-2 | <u>ெ</u> 31.75"w x 41.75"h x 1.1"d |
| Light box 05 | 36"   | 48"    | LED-SNAP-05-2 | <u>ெ</u> 37.75"w x 49.75"h x 1.1"d |







### Wall Mounted Poster Frames

Vector Frame™ Edge fabric poster displays combine durable, slim 3/4" lightweight aluminum extrusion frames and easy-to-apply push-fit fabric graphics. Custom frame sizes are available.

#### VECTOR FRAME™ EDGE

#### Detrils

- slim, lightweight 3/4" aluminum frame
- easy-to-apply push-fit fabric graphic
- direct to wall mounting
- custom frame sizes available

#### Size Options


| name         | code     | assembled dimensions                 |
|--------------|----------|--------------------------------------|
| Square 01    | VFE-S-01 | <u>⊚</u> 11.8″w x 11.8″h x .79″d     |
| Square 02    | VFE-S-02 | <u>@</u> 26.3"w x 26.3"h x .79"d     |
| Square 03    | VFE-S-03 | <u>@</u> 35.43"w x 35.43"h x .79"d   |
| Square 04    | VFE-S-04 | <u></u> 47.24" w x 47.24" h x .79" d |
| Square 05    | VFE-S-05 | <u></u>                              |
| Rectangle 01 | VFE-R-01 | <u>ெ</u> 11.8"w x 23.62"h x .79"d    |
| Rectangle 02 | VFE-R-02 | <u>(</u> 11.8″w x 35.43″h x .79″d    |
| Rectangle 03 | VFE-R-03 | <u>@_</u> 23.62"w x 35.43"h x .79"d  |
| Rectangle 04 | VFE-R-04 | <u>O</u> _ 23.62"w x 47.24"h x .79"d |



### lightweight extrusion frame and easy-to-apply push-fit fabric graphics!







Use for ads in retail settings or any type of interior!











# Promote & Capture Altention

Outdoor events such as festivals, street fairs, arts and craft shows and sporting events are perfect opportunities for promotional tents and signage to clearly display your company name, brand and message to attract visitors and buyers. Choose from off-the-shelf tents and related accessories, flags and portable billboards to make your event a success.



Altract and engage visitors at any outdoor event!

### Zoom Popup Tents



#### 10' ECONOMY (STEEL)

- black powder-coated economy frame with square leg
- opens to a base size of 9.8'  $\times$  9.8'
- hardware only kit includes frame, stakes, guy lines and rolling carry bag
- canopy kits include canopy (standard colors or custom printed), hardware frame, stakes, guy lines and rolling carry bag

| name                | code                              |
|---------------------|-----------------------------------|
| Hardware only kit   | TNT-E-3X3-SQ-3                    |
| Kit with canopy     | TNT-E-3X3-SQ-2-G                  |
| Stock canopy only   | ZM-TNT-3MX3M-CAN-(COLOR)          |
| Printed canopy only | TNT-3X3-CAN-G                     |
| Full wall kit       | TNT-3X3-FWL-G - sold separately   |
| Half wall kit       | TNT-3X3-HLF-K-G - sold separately |



#### 10' STANDARD (ALUMINUM)

- rust-resistant silver aluminum frame with hex leg
- opens to a base size of 9.8' x 9.8'
- hardware only kit includes frame, stakes, guy lines and rolling carry bag
- canopy kits include canopy (standard colors or custom printed), hardware frame, stakes, guy lines and rolling carry bag

| name                | code                              |
|---------------------|-----------------------------------|
| Hardware only kit   | TNT-S-3X3-HEX-FRM                 |
| Kit with canopy     | TNT-S-3X3-HEX-G                   |
| Stock canopy only   | ZM-TNT-3MX3M-CAN-(COLOR)          |
| Printed canopy only | TNT-3X3-CAN-G                     |
| Full wall kit       | TNT-3X3-FWL-G - sold separately   |
| Half wall kit       | TNT-3X3-HLF-K-G - sold separately |

#### Canopies, half and full walls are water-resistant!



all 10' & 20' tents available fully printed & with stock canopy tops and walls



Zoom™ Light Kit attaches to 5′, 10′ & 20′ Economy tents with magnets and Standard tents with hook & loop - see p. 152 for more details



10' & 20'w tents come in roller bag









### Zoom Popup Tents





#### 20' STANDARD (ALUMINUM)

- 20' opens to a base size of 9.8' x 19.6'
- rust-resistant, lightweight aluminum frame is completely
- hex leg

| name                | code                       |
|---------------------|----------------------------|
| Hardware only kit   | TNT-S-3X6-HEX              |
| Kit with canopy     | TNT-S-3X6-HEX-G            |
| Stock canopy only   | ZM-TNT-3MX6M-CAN-(COLOR)-3 |
| Printed canopy only | ZM-TNT-3MX6M-CAN-G         |
| Full wall kit       | TNT-S-3X6-FWL-G            |
| Half wall kit       | TNT-S-3X6-HWL-K-G          |

#### 5' ECONOMY (STEEL)

- opens to a base size of  $4.7' \times 4.7'$
- black powder coated economy steel tent frame is completely self-contained with no loose parts
- custom printed canopy is water and UV-resistant
- hardware kit includes frame, stakes, guy lines and rolling carry bag
- canopy kits include custom printed canopy, hardware frame, guy lines and rolling carry bag

| name                | code               |
|---------------------|--------------------|
| Hardware only kit   | TNT-E-1.5-FRM-SQ-3 |
| Kit with canopy     | TNT-E-1.5-SQ-2-G   |
| Printed canopy only | TNT-1.5-CAN-G      |
| Full wall kit       | TNT-1.5-FWL-G      |

# Accessorize



#### STOCK HALF & FULL WALLS

- half wall kit includes half wall panel (stock or custom print), half wall pole and two brackets (10' & 20' tents only)
- full wall kits include full wall panel (stock or custom print)
- canvas cannot be printed on; panels are water and UV resistant

#### four stock colors to choose from!



















# Outdoor Tents & Displays



#### ZOOM™ FLEX TENT









- opens to a size of 8.6' x 8.6
- comes with fiberglass poles, ground stakes and canopy
- custom printed canopy is mesh fabric
- with stands winds up to 15 mph  $\,$
- add stackable bases for extra stability
- includes carry bag

| name      | code         | assembled dimensions           |
|-----------|--------------|--------------------------------|
| flex tent | ZOOM-FLX-TNT | <u>ெ</u> 103"w x 112"h x 103"d |



#### CAMPAIGN







- hook & loop PVC graphic
- quick assembly
- strong & easy-to-clean plastic parts

code

assembled dimensions

CP-B3

o\_ counter: 32"w x 34.5"h x 18.5"d entire unit: 32.68"w x 80.71"h x 19.29"d

Plastic construction makes
Campaign easy to clean!



CAMPAIGN

# Popup Barth Collapsible Counter

The portable Popup Bar™ is an expandable, wheeled sampling and serving station perfect for any event—indoor or outdoor! The pre-assembled aluminum frame comes together by unfolding the legs and inserting the interior shelf panels. Fully-customized fabric graphics on the front and sides will win visitors over as you provide an effortless serving experience.



pre-assembled frame pops up with ease








zipper enclosed storage space







use as a cart

#### Vetails

- portable, pre-assembled aluminum frame
- zipper-enclosed storage space
- printable graphics on sides & front, attached by hook and loop
- locking wheel casters
- kit includes frame, graphics, two shelves and carry bag
- optional accessory headers that attach to the top of the mini  $\&\,$  large Popup bars
- graphic header measure 16" graphic height





add an accessory header to mini and large

| size                   | code          | assembled dimensions            |
|------------------------|---------------|---------------------------------|
| popup bar mini         | PBFM902-B     | (a) 23.94"w x 36.63"h x 20"d    |
| popup bar large        | PBFL301-B     | <u></u>                         |
| popup bar mini header  | PBFM902-B-HDR | ്രൂ 22.13″w x 59.52″h x 1.18″d  |
| popup bar large header | PBFL301-B-HDR | ്രൂ 38.233"w x 59.52"h x 1.18"d |







# Zoom Flex Flags

- can be used indoors or outdoors
- comes in four shapes: teardrop, feather, straight & edge
- graphic rotates in wind
- water ring base support adds stability to cross base (optional upgrades)
- double-sided graphic available
- includes ground stake; various base options available

| size   | hardware code      | assembled dimensions                          |
|--|--------------------|---|
| small flag -<br>teardrop, feather, straight  | ZOOM-FLX-SM        | (a) 46" - 64"w x 84.13" - 113.13"h x 1.75"d   |
| medium flag -<br>teardrop, feather, straight | ZOOM-FLX-M         | (a) 46" - 64"w x 116.13" - 138.63"h x 1.75"d  |
| large flag -<br>teardrop, feather, straight  | ZOOM-FLX-LG        | (a) 46" - 64"w x 160.13" - 178.38"h x 1.75"d  |
| extra large flag -<br>feather, straight      | ZOOM-FLX-XL-2      | <u>െ</u> 34.63"w x 222.5"h x 1.75"d           |
| small flag - edge                            | ZOOM-FLX-SM-E      | (a) 46" - 64"w x 84.13" - 113.13"h x 1.75"d   |
| medium flag - edge                           | ZOOM-FLX-M-E       | (a)   |
| large flag - edge                            | ZOOM-FLX-LG-E      | (a) 46" - 64" w x 160.13" - 178.38"h x 1.75"d |
| extra large flag - edge                      | ZOOM-FLX-XL-E      | ്രൂ 34.63″w x 222.5″h x 1.75″d                |
| ahau   | un with antional a | cross has a greater ring has support          |

shown with optional cross base & water ring base support










#### ZOOM™ BASE OPTIONS



| name                    | code             | assembled dimensions           |
|-------------------------|------------------|--------------------------------|
| cross base              | ZM-FLX-CB        | ்_ 31"w x 6.75"h x 24"d        |
| square steel base       | ZM-FLX-SQ        | ்டு_ 17.75"w x 5"h x 17.75"d   |
| fillable ground base    | ZM-FLX-FB        | ்டு 19.7"w x 10.25"h x 19.7"d  |
| auger base              | ZM-FLX-AGR       | @_ 8.88"w x 21.75"h x 3.75"d   |
| ground stake (included) | ZM-FLX-STK       | (a) 23.75" w x 1.75"h x 1.25"d |
| drive-over base         | ZM-FLX-DO        | (a) 23.62"w x 5.71"h x 7.87"d  |
| water ring base support | ZM-FLX-WR        | ் 20.28"w x 5"h x 20.28"d      |
| stackable base          | ZM-FLX-STCK-BASE | <u>ര</u> 25″w x 11″h x 25″d    |

not to exact scale, refer to graphic templates



Great for outdoor sporting events and arenas, concerts, festivals and more. Outdoor display products are strong, solid, stable, wind-resistant and durable. Graphics are long-lasting and can endure exposure to outdoor elements.



#### WIND DANCER MINI





- adjustable graphic height = up to 6'
- approximate max height = 8.3'
- economy outdoor flag
- plastic pole, easy push-fit assembly
- hollow plastic base can be filled with water or sand
- double-sided graphic available

| name                   | code     | assembled dimensions                          |
|------------------------|----------|---|
| wind<br>dancer<br>mini | WIND-MIN | <u>ര</u> _ 16.31"w x 56" - 100.32"h x 16.31"d |





#### WIND DANCER LT

- adjustable graphic height = up to 8'8"
- approximate max height = 13.5'
- hollow plastic base can be filled with water

| name              | code    | assembled dimensions                     |
|-------------------|---------|--|
| wind<br>dancer It | WIND-LT | <u>ര</u> ്ച 36"w x 116" - 162"h x 25.5"d |



#### WIND DANCER

- adjustable graphic height = up to 12'
- approximate max height = 17.5'
- flag is approximately 43" wide
- hollow plastic base can be filled with water
- double-sided graphic available
- optional carry bag

| name           | code    | assembled dimensions         |
|----------------|---------|------------------------------|
| wind<br>dancer | WIND-MX | <u>ெ</u> 36"w x 209"h x 36"d |



#### **SWING SIGN**

- visual graphic area = 19.63"w x 29.5"h
- single or double-sided graphic, printed on 6mm PVC
- black, steel portable sign with integrated
- hollow plastic base can be filled with sand or
- double-ring mounting system holds graphic in place while allowing it to swing

| name       | code       | assembled dimensions             |
|------------|------------|----------------------------------|
| swing sign | SWING-SIGN | <u>⊚</u> 24.5"w x 39"h x 15.75"d |



#### WHIRLWIND

- front-loading snap frames constructed from aluminum & powder-coated steel
- includes clear lens cover
- compact durable base can be filled with water or sand for extra stability
- integrated wheel set

| name      | code       | assembled dimensions         |
|-----------|------------|------------------------------|
| whirlwind | WHRL-WND-2 | ் 30.75"w x 44.12"h x 19.5"d |



#### **BARRICADE COVERS**

- double-sided barricade covers, offered in two widths, 6ft and 8ft
- offered in your choice of Power Stretch Dye-sublimated fabric or UV printed Outdoor Canvas
- can be used indoors and outdoors
- cover only; barricade hardware not included
- cover includes two, 2 x 2 notches on one side, two zippers on the other side, open bottom

| size        | code                                      | assembled dimensions           |
|-------------|---|--------------------------------|
| 72"w x 36"h | C-BRC-72X36-PS-G-W<br>C-BRC-72X36-OD-GDBL | <u></u> 72"w x 36"h x 0.5"d    |
| 97"w x 36"h | C-BRC-97X36-PS-G-W<br>C-BRC-97X36-OD-GDBL | <u>ര</u> ് 97"w x 36"h x 0.5"d |









# Puldoor Signage













#### **CONTOUR**

- two printed graphics (front & back) available in six unique shapes
- choose from plate base or hollow, fillable base with dual-spring design to flex and withstand wind gusts
- hollow, fillable base can be filled with water or sand for added stability
- graphics easily secure to either base using hook & loop

| name       | code         | assembled dimensions              |
|------------|--------------|-----------------------------------|
| arrow up   | CONTOUR-01-G | (a) 34.75″w x 70″h x 18.75″d      |
| arrow side | CONTOUR-02-G | 45.88"w x 38.25"h x 23.62"d       |
| wave 1     | CONTOUR-03-G | 30.38"w x 80.5"h x 18.75"d        |
| bottle     | CONTOUR-04-G |                                   |
| circle     | CONTOUR-05-G | <u>⊚</u> 37"w x 48.5"h x 18.75"d  |
| wave 2     | CONTOUR-06-G | <u>⊚</u> 39.37"w x 65"h x 23.62"d |



Plate Base



Fillable Base

### Choose your sign and base shape!



#### **APEX**

- double-sided plastic A-frame
- printed directly on the plastic for a smooth look
- for indoor or outdoor use

| name | code | assembled dimensions     |
|------|------|--------------------------|
| apex | APEX | (a) 31"w x 6.75"h x 24"d |



#### ACE-2

- visual graphic area = 28.87"w x 35"h
- double-sided aluminum A-frame sign holder with black plastic corner grips
- clear dry erase graphic lenses included
- front-loading snap frames for easy graphic swaps
- quick, toolless assembly

| name  | code  | assembled dimensions |
|-------|-------|----------------------|
| ace-2 | ACE-2 | 31"w x 6.75"h x 24"d |



#### ACE ECO

- foldable, economy aluminum A-frame sign
- choice of printed 6mm PVC boards and/or dry erase boards
- boards slide in at the top of the frame
- can be used indoors and outdoors
- quick, toolless assembly

| name    | code    | assembled dimensions             |
|---------|---------|----------------------------------|
| ace eco | ACE-ECO | <u>ര</u> ്വ 31"w x 6.75"h x 24"d |







# Outdoor Signage

Outdoor display products are strong, solid, stable, wind-resistant and durable. Graphics are long-lasting and can endure exposure to outdoor elements.

#### THUNDER



- double-sided outdoor retractable banner stand
- large twist-lock feet
- stakes included to secure to ground
- snap-top graphic rail
- 3-piece bungee pole

| code      | assembled dimensions                |
|-----------|-------------------------------------|
| THUNDER-1 | <u>ര</u> ് 35.06"w x 82.75"h x 29"d |

#### MONSOON





- visual graphic area = approx. 92.125"w x 32"h
- semi-portable single or double-sided billboard
- easy grommet graphic attachment
- includes ground stakes & bungee rope
- comes with carry case

| code    | assembled dimensions                  |
|---------|---------------------------------------|
| MONSN-2 | <u>ര</u> _ 98.43"w x 37.99"h x 25.2"d |

#### **BLIZZARD**



- max width x min height: 40"w x 57"h
- min width x max height: 23.5"w x 80"h
- max width x max height: 40"w x 74.5"h
- min width x min height: 23.5"w x 63.25"h
- hollow base can be filled with either water or sand as weighing agent
- easy grommet graphic attachment

| code | assembled dimensions             |
|------|----------------------------------|
| BLZD | (a) 23.5" - 48"w x 63.25" - 74"h |

#### **STOWAWAY**





- lightweight, high visual-impact display stand
- indoor/outdoor use
- carbon fiber bungee poles easily assemble
- includes ground stakes and carry case
- no tools required
- custom printed graphics

| code      | assembled dimensions         |
|-----------|------------------------------|
| STOW-3-S  |                              |
| STOW-3-L  | o_ 97.5"w x 50"h x 34"d      |
| STOW-3-XL | <u>⊙</u> 134"w x 63"h x 43"d |







# Outdoor Signage

#### ZOOM™ FLEX OUTDOOR BILLBOARD



- heavy-duty tubular frame with flexible fiberglass poles at the top  $% \left\{ 1,2,...,n\right\}$
- single or double-sided mesh pillowcase fabric graphic slips over frame (no base or bag, packs in box)
- includes two bags to add weight for stability

| code           | assembled dimensions   |
|----------------|------------------------|
| ZOOM-FLX-OD-BB | 106"w x 78.74"h x 32"d |

#### **TWIRL**



- lightweight, fiberglass rod frame
- double-sided pillowcase fabric graphic
- ground stake connection allows for twirl movement

| name  | code  | assembled dimensions |
|-------|-------|----------------------|
| twirl | TWIRL | 26.41"w x 79"h x 1"d |

#### ZOOM™ FLEX ARCH



- perfect for outdoor races, cross country events, finish lines
- arch shaped flexible fiber poles hold flag graphic
- stakes included
- add sturdy sand or water fillable bases for more stability

| code          | assembled dimensions               |
|---------------|------------------------------------|
| ZOOM-FLX-ARCH | <u>ெ</u> 114"w x 113.85"h x 1.75"d |

#### **PARKWAY**





- withstands winds up to 38MPH
- single or double span street pole banner

| code         | assembled dimensions         |
|--------------|------------------------------|
| PKWY-S-SPN-3 | o_ single span: 32"w x 60"h  |
| PKWY-D-SPN-3 | (a) double span: 67"w x 60"h |







# Table Throws & Runners



#### FULLY PRINTED TABLE THROW

- complete your presentation with a 4', 6' or 8' full or economy premium printed table throw
- lends a polished appearance to any display
- maximize your advertising with additional space to display your message

| size                  | code         | assembled dimensions          |
|-----------------------|--------------|-------------------------------|
| 4' full               | TBL-T-4-F    | <u>ര</u> _ 48"w x 30"h x 24"d |
| 4' economy            | TBL-T-4-E    | <u>ര</u> _ 48"w x 30"h x 24"d |
| 4' full (48"w x 36"h) | TBL-T-4-36-F | <u>ெ</u> 48"w x 36"h x 24"d   |
| 6' full               | TBL-T-6-F    | <u>⊚</u> 72"w x 30"h x 30"d   |
| 6' economy            | TBL-T-6-E    | <u>⊚</u> 72"w x 30"h x 30"d   |
| 8' full               | TBL-T-8-F    | <u>ெ</u> 96"w x 30"h x 30"d   |
| 8' economy            | TBL-T-8-E    | 96"w x 30"h x 30"d            |



#### CONVERTIBLE TABLE THROW

- printed throw converts quickly and easily to fit both a 6' and 8' table
- hook and loop tabs make conversion simple

| size                         | code     | assembled dimensions                 |
|------------------------------|----------|--------------------------------------|
| full - fits 6' & 8' table    | TBL-T-FC | <u>ര</u> ്, 70" - 96"w x 30"h x 30"d |
| economy - fits 6' & 8' table | TBL-T-EC | <u>ര</u> ്, 70" - 96"w x 30"h x 30"d |

### Fully printed, excellent quality!







#### TABLE RUNNERS

- accent your solid colored table throw with a full color printed runner
- available in four widths

| size        | code       | assembled dimensions      |
|-------------|------------|---------------------------|
| 24" full    | TBL-R-24-F | <u>⊚</u> 24"w x 84"h      |
| 24" economy | TBL-R-24-E | <u>൫</u> _ 24"w x 62.75"h |
| 30" full    | TBL-R-30-F | <u>൫</u> _ 30"w x 84"h    |
| 30" economy | TBL-R-30-E | <u>൫</u> _ 30"w x 62.75"h |
| 36" full    | TBL-R-36-F | <u>൫</u> 36"w x 84"h      |
| 36" economy | TBL-R-36-E | <u>൫</u> _ 36"w x 62.75"h |
| 60" full    | TBL-R-60-F | <u>○</u> 60"w x 84"h      |
| 60" economy | TBL-R-60-E | <u>ര</u> _ 60"w x 62.75"h |

## Table Throws & Runners

### STRETCH TABLE THROW



- tailored to fit 4', 6' & 8' tables top to bottom
- optional carry bag available, see p. 36
- stretch fabric dye-sublimated printed table throw lends a stylish look to any display
- zipper in the back provides access to underneath the table

| size                  | code          | assembled dimensions        |
|-----------------------|---------------|-----------------------------|
| 4' full               | TBL-SW-4-F    | <u>∩</u> 48"w x 30"h x 24"d |
| 4' full (48"w x 36"h) | TBL-SW-4-36-F | <u>∩</u> 48"w x 36"h x 24"d |
| 6' full               | TBL-SW-6-F    | <u></u>                     |
| 8' full               | TBL-SW-8-F    | <u>○</u> 96"w x 30"h x 30"d |







- form fitted to fit 4', 6' & 8' tabletops
- optional carry bag available, see p. 36
- fitted fabric dye-sublimated printed table throw lends a polished look to any display

| size                  | code              | assembled dimensions        |
|-----------------------|-------------------|-----------------------------|
| 4' full               | TBL-FITTED-4-F    | (a) 48"w x 30"h x 24"d      |
| 4' full (48"w x 36"h) | TBL-FITTED-4-36-F | (a) 48"w x 36"h x 24"d      |
| 4' economy            | TBL-FITTED-4-36-E | (i) 48"w x 30"h x 24"d      |
| 6' full               | TBL-FITTED-6-F    | (a) 72"w x 30"h x 30"d      |
| 8' full               | TBL-FITTED-8-F    | <u>⊚</u> 96"w x 30"h x 30"d |

#### **ROUND TABLE THROWS**

- tailored to fit round tables
- printed on premium dye-sublimated fabric
- all options lend a stylish and polished look to any event

| size   | code  | assembled dimensions  |
|--|---|---|
| 30" dia., 30"h -<br>draped, fitted & stretch | RND-TBL-T-30X30<br>RND-TBL-FT-30X30<br>RND-TBL-SW-30X30 | (a) Draped: 16"w x 24"d<br>Fitted, Top: 26"w x 26"d, Front: 16"w x 26"d<br>Stretch, Top: 26"w x 26"d, Front: 9"w x 20"d |
| 30" dia., 42"h -<br>draped, fitted & stretch | RND-TBL-T-30X42<br>RND-TBL-FT-30X42<br>RND-TBL-SW-30X42 | (a) Draped: 16"w x 36"d<br>Fitted, Top: 26"w x 26"d, Front: 16"w x 36"d<br>Stretch, Top: 26"w x 26"d, Front: 9"w x 20"d |
| 48" dia., 30"h -<br>draped, fitted & stretch | RND-TBL-T-48X30<br>RND-TBL-FT-48X30                     | ©_ Draped: 20"w x 24"d<br>Fitted, Top: 44"w x 44"d, Front: 20"w x 26"d  |
| 60" dia., 30"h -<br>draped, fitted & stretch | RND-TBL-T-60X30<br>RND-TBL-FT-60X30                     | (a) Draped: 30"w x 24"d<br>Fitted, Top: 56"w x 56"d, Front: 30"w x 26"d   |



#### **OUTDOOR TABLE THROW**

- form fitted to fit 6' & 8' tabletops
- UV printed on outdoor canvas; remains on the table even in windy conditions
- water and spill resistant
- lends a polished look to any outdoor event or display

| size    | code               | assembled dimensions        |
|---------|--------------------|-----------------------------|
| 6' full | TBL-ODC-FITTED-6-F | 72"w x 30"h x 30"d          |
| 8' full | TBL-ODC-FITTED-8-F | <u>ര</u> 96"w x 30"h x 30"d |





# Tolding Panel Tabletop Visplays

Having a small space does not mean you cannot make a big impact! Tabletop displays are lightweight, highly portable and ideal for adding "WOW" factor to any 4', 6' or 8' long standard table display.

#### HORIZON™ TABLETOP DISPLAYS

- main panel sizes approximately = 23.5"w x 35.5"h
- custom sized panel displays are available
- shown with optional detachable graphics
- available in a variety of fabric color options shown below









### fabric choices

All folding panel display systems are available with printed graphic murals or "hook & loop-friendly" fabric panels of your choice. Actual fabric color may vary slightly.

#### REGAL - SMOOTH EXHIBIT & DISPLAY FABRIC







R01 carbon R02 chrome R03 storm R28 azure blue

#### PREMIER - RIBBED EXHIBIT & DISPLAY FABRIC









R28 persian blue R29 beach R31 eco green R30 maroon









R03 charcoal

#### POPULAR TABLETOP DISPLAYS

Tabletop versions of the highly popular expandable Hopup™, Embrace™, Xclaim™ and Coyote™ fabric displays are available, providing numerous stylish options to choose from!



Hopup 5' Straight



Embrace 5' Straight



Xclaim 5' (Kit 02)



Covote 6'









# Tabletop Displays

### VOYAGER™ FOLDING PANELS

The Voyager™ has been specially developed as a briefcase style tabletop display and is a great choice for promotions on the go. It has a rigid, thermo formed ABS exterior and a black, hook and loop friendly fabric interior. Detachable graphics allow for easy message changes! Headers shown are an additional option. Extra graphics can be stored in the display case and packed away for easy storage.





#### MINI KIT



#### MAXI KIT



#### **MEGA KIT**



#### SUPREME KIT



#### MONSTER KIT



| size                             | code | assembled dimensions                         |
|----------------------------------|------|--|
| mini kit (small, 5 lbs.)         | VY-1 | O_, Open: 48"w x 18"h<br>Closed: 24"w x 18"h |
| maxi kit (medium, 6.5 lbs.)      | VY-2 | (Closed: 24"w x 24"h<br>(Closed: 24"w x 24"h |
| mega kit (large, 8.25 lbs.)      | VY-3 | (Closed: 24"w x 32"h<br>(Closed: 24"w x 32"h |
| supreme kit (x-large, 8.25 lbs.) | VY-4 | (Closed: 32"w x 24"h                         |
| monster kit (xx-large, 10 lbs.)  | VY-5 | O_ Open: 64"w x 32"h<br>Closed: 32"w x 32"h  |

### VOYAGER CARRY BAG





| size            | code    |
|-----------------|---------|
| mini kit bag    | VY-1-BG |
| maxi kit bag    | VY-2-BG |
| mega kit bag    | VY-3-BG |
| supreme kit bag | VY-4-BG |
| monster kit bag | VY-5-BG |













## Fast & Dynamic

The Hopup™ is one of the most dynamic and popular large format graphic displays due to its maximum impact with minimal effort. Hopup Tension Fabric Displays come in a variety of sizes and are offered in straight and curved frames with and without endcaps. Hopups require no tools for assembly, are lightweight and highly portable and they pack away as easy as they set up!

### Two choices of frame shape


STRAIGHT OR CURVED





### Two choices of graphic style

WITH OR WITHOUT ENDCAPS





quickly & easily snap ocking arms into place



hook & loop graphic is pre-attached on sizes 12ft & smaller, making setup simple



display pops up in minutes



carry bag included with most kits



add a counter - the perfect addition to any Hopup backwall display




optional upgrade - Lumina 200 light





## Choose a size that's right for you!



TABLETOP

FLOOR BACKWALL

**EXTRA LONG** 


### Size Options

| size               | code                                | assembled dimensions  |
|--------------------|-------------------------------------|---|
| 2 1/2' tabletop    | HOP-1X1FG-S-1<br>HOP-1X1FGE-S-1     | <u></u> Straight: 31"w x 31"h x 12.25"d                               |
| 5' tabletop        | HOP-2X1FG-S/C-1<br>HOP-2X1FGE-S/C-1 | O_ Straight: 60.5"w x 31"h x 12.25"d<br>Curved: 64"w x 31"h x 18"d    |
| 5' tabletop        | HOP-2X2FG-S/C-1<br>HOP-2X2FGE-S/C-1 | O Straight: 60.5"w x 60.5"h x 12.25"<br>Curved: 64"w x 60.5"h x 18"d  |
| 7 1/2' tabletop    | HOP-3X2FG-S/C-1<br>HOP-3X2FGE-S/C-1 | O Straight: 89.5"w x 60.5"h x 12.25"d<br>Curved: 92"w x 60.5"h x 23"d |
| 2 1/2' full height | HOP-1X3FG-S-1<br>HOP-1X3FGE-S-1     | <u>ര</u> Straight: 31"w x 90"h x 29"d                                 |
| 5' full height     | HOP-2X3FG-S/C-1<br>HOP-2X3FGE-S/C-1 | (O) Straight: 60.5"w x 90"h x 29"d<br>Curved: 64"w x 89"h x 18"d      |
| 7 1/2' full height | HOP-3X3FG-S/C-1<br>HOP-3X3FGE-S/C-1 | (a) Straight: 89.5"w x 90"h x 29"d<br>Curved: 92"w x 89.5"h x 23"d    |
| 7 1/2' extra tall  | HOP-3X4FG-S/C-1<br>HOP-3X4FGE-S/C-1 | (O) Straight: 90"w x 119"h x 29"d<br>Curved: 92"w x 119"h x 23"d      |
|                    | 1                                   |   |

| size                | code                                | assembled dimensions  |
|---------------------|-------------------------------------|---|
| 10' full height     | HOP-4X3FG-S/C-1<br>HOP-4X3FGE-S/C-1 | Straight: 119"w x 90"h x 29"d<br>Curved: 116.25"w x 89.5"h x 33"d       |
| 10' extra tall      | HOP-4X4FG-S/C-1<br>HOP-4X4FGE-S/C-1 | O_ Straight: 119"w x 119"h x 29"d<br>Curved: 116.25"w x 119"h x 33"d    |
| 12 1/4' full height | HOP-5X3FG-S/C-1<br>HOP-5X3FGE-S/C-1 | (Straight: 147.25"w x 90"h x 29"d<br>Curved: 136.5"w x 89.5"h x 42"d    |
| 12 1/4' extra tall  | HOP-5X4FG-S/C-1<br>HOP-5X4FGE-S/C-1 | (O)_ Straight: 147.8"w x 119"h x 29"d<br>Curved: 136.5"w x 119"h x 42"d |
| 15' full height     | HOP-6X3FG-S/C-1<br>HOP-6X3FGE-S/C-1 | Straight: 178"w x 90"h x 29"d<br>Curved: 154"w x 89.5"h x 61.25"d       |
| 20' full height     | HOP-8X3FG-S-1<br>HOP-8X3FGE-S-1     | (Straight: 235.43"w x 90"h x 29"d                                       |
| 30' full height     | HOP-12X3FG-S-1<br>HOP-12X3FGE-S-1   | <u>ര</u> Straight: 352.28"w x 90"h x 29"d                               |



### HOPUP™ COUNTER



- collapsible display counter
- easy to assemble
- includes clear internal shelf
- top available in four color options

Hopup counter tops
are available in your choice of















## Accessorize

#### HOPUP™ DIMENSION KITS



### KIT 01

- 7 1/2' full height straight backwall
- 2 stand-off rigid graphic accents with literature holders
- monitor\* mount supports 23" monitor, max weight = 30 lbs
- 2 x LED lights

| size               | code                            | assembled dimensions         |
|--------------------|---------------------------------|------------------------------|
| 7 1/2' full height | HOP-DIM01-3X3FG-S<br>HOP-DIM-01 | <u>⊚</u> 12"w x 37"h x 4.5"d |



- accessory counter features:
  - monitor\* mount supports 40" monitor, max weight = 50 lbs
  - counter top holding max weight of 35 lbs
  - printed fabric graphic and literature holder
- 2 x LED lights

| size            | code                             | assembled dimensions         |
|-----------------|----------------------------------|------------------------------|
| 10' full height | HOP-DIM03-4X3FGE-S<br>HOP-DIM-03 | (a) 34"w x 90.38"h x 11.25"d |



#### **KIT 02**

- 7 1/2' full height straight backwall
- stand-off counter supports max 35 lbs
- counter features graphic and literature holder
- monitor\* mount supports 23" monitor, max weight = 30 lbs
- 2 x LED lights

| size               | code                            | assembled dimensions   |
|--------------------|---------------------------------|------------------------|
| 7 1/2' full height | HOP-DIM02-3X3FG-S<br>HOP-DIM-02 | 36"w x 36.5"h x 12.5"d |



- 10' full height straight backwall
- standoff counter features:
  - fabric graphic messaging area (top)
  - printed fabric graphic (bottom)
  - counter top holding max weight of 35 lbs
- 2 x LED lights

| size            | code                             | assembled dimensions          |
|-----------------|----------------------------------|-------------------------------|
| 10' full height | HOP-DIM04-4X3FGE-S<br>HOP-DIM-04 | (a)_ 30"w x 90.38"h x 11.25"d |








## Fast & Easy

The Hopup™ Lite features an economy, lightweight collapsible frame, yellow locking arms and a front only or full-fitted fabric graphic. Hopup Lite is available in 7 1/2' and 10' wide straight configurations and comes with a soft carry bag. No tools are required for assembly, simply expand the frame, lock the arms and go!



Afast, economy collapsible display



lightweight frame assembles without tools



quickly & easily snap locking arms into place



hook & loop graphic is pre-attached, making setup simple

### comes in two sizes

### Size Options

7 1/2' full height

10' full height

HOP-LITE-3X3-FG-S HOP-LITE-3X3-FGE-S

HOP-LITE-4X3-FG-S HOP-LITE-4X3-FGE-S assembled dimensions

(a) 89.25"w x 89.5"h x 12"d

\_\_\_ 118.5"w x 89.5"h x 12"d







### Illuminate!

#### BACKLIT HOPUP™

- lightweight silver frame
- supports an integrated full-fitted fabric graphic mural with end caps and includes back liner
- available in 5' Tabletop, 2 1/2', 7 1/2' or 10' full height sizes (straight only)
- patented LED lights connect easily to scissors on top & bottom for even light distribution
- comes in an OCX molded case






quickly & easily snap locking arms into place



simple LED light attachment to frame



### Size Options

| size            | code           | assembled dimensions                      |
|-----------------|----------------|---|
| 5' tabletop kit | HOP-2-BL-2X2-S | (a)_ Straight: 60.5"w x 31"h x 12"d       |
| 2 1/2' kit      | HOP-2-BL-1X3-S | <u>⊚</u> Straight: 31"w x 90"h x 29"d     |
| 7 1/2' kit      | HOP-2-BL-3X3-S | <u>ര</u> _ Straight: 89.5"w x 90"h x 29"d |
| 10' kit         | HOP-2-BL-4X3-S | (a) Straight: 119"w x 90"h x 29"d         |
















## Sleek & Senmless

Embrace<sup>™</sup> is one of the sleekest collapsible portable displays and it delivers style with minimal effort. Embrace Fabric Displays come in a variety of sizes and are offered with or without endcaps. Embrace requires no tools for assembly, is lightweight and highly portable. Embrace features crisp, straight edges due to the simple, push-fit SEG fabric graphic attachment.

### Two choices of graphic style WITH OR WITHOUT ENDCAPS

### Details


- lightweight anodized white frame
- stabilizer feet on all frames 3 quads high
- simple assembly
- perimeter channel bars connect to frame and hold push-fit fabric graphic
- crisp, push-fit SEG fabric graphic creates clean, straight edges; comes with front or fully fitted graphic (with end caps)
- carry bag included







quickly & easily snap locking arms into place



easy push-fit fabric graphics go into channel



clamps can be used to connect multiple walls



carry bag included with most kits



add a counter - the perfect addition to any Embrace backwall display



optional upgrade - Lumina 200 light





## Choose a size that's right for you!



FLOOR BACKWALL

### Size Options

| size               | code                        | assembled dimensions                  |
|--------------------|-----------------------------|---------------------------------------|
| 2 1/2' tabletop    | EMB-1X1FG-S<br>EMB-1X1FGE-S | (a) 31.25"w x 31.38"h x 14.5"d        |
| 5' tabletop        | EMB-2X1FG-S<br>EMB-2X1FGE-S | (a) 59.81"w x 31.38"h x 14.5"d        |
| 5' tabletop        | EMB-2X2FG-S<br>EMB-2X2FGE-S | ്ര_ 59.81"w x 60"h x 14.5"d           |
| 7 1/2' tabletop    | EMB-3X2FG-S<br>EMB-3X2FGE-S | ്ര_ 88.5″w x 60″h x 14.5″d            |
| 2 1/2' full height | EMB-1X3FG-S<br>EMB-1X3FGE-S | <u>ெ</u> 31.25"w x 88.94"h x 23.25"d  |
| 5' full height     | EMB-2X3FG-S<br>EMB-2X3FGE-S | <u>ெ</u> 59.81"w x 88.94"h x 23.25"d  |
| 7 1/2' full height | EMB-3X3FG-S<br>EMB-3X3FGE-S | <u>ര</u> _ 88.5"w x 88.94"h x 23.25"d |

| size                | code                          | assembled dimensions               |
|---------------------|-------------------------------|------------------------------------|
| 7 1/2' extra tall   | EMB-3X4FG-S<br>EMB-3X4FGE-S   | ്ര_ 88.5″w x 118″h x 23.25″d       |
| 10' full height     | EMB-4X3FG-S<br>EMB-4X3FGE-S   | (a) 88.5″w x 118″h x 23.25″d       |
| 10' extra tall      | EMB-4X4FG-S<br>EMB-4X4FGE-S   | <u>ெ</u> 117"w x 118"h x 23.25"d   |
| 12 1/4' full height | EMB-5X3FG-S<br>EMB-5X3FGE-S   | <u>ெ</u> 146"w x 88.94"h x 23.25"d |
| 15' wide            | EMB-6X3FG-S<br>EMB-6X3FGE-S   | <u>ெ</u> 178"w x 88.94"h x 23.25"d |
| 20' wide            | EMB-8X3FG-S<br>EMB-8X3FGE-S   | (a) 230.31"w x 88.94"h x 23.25"d   |
| 30' wide            | EMB-12X3FG-S<br>EMB-12X3FGE-S | o_ 345.47"w x 88.94"h x 23.25"d    |

### EMBRACE™ COUNTER



- collapsible display counter
- includes internal shelf

assembled dimensions EMB-CT EMB-CT-BL (a) 41"w x 40.5"h x 15.75"d

Embrace counter tops are available in your choice of four color options















## Accessorize

#### **EMBRACE MONITOR MOUNT**





- monitor bracket supports 30 lbs
- compatible with Embrace frames 3 quads high
- backwall not included

#### **EMBRACE TABLE**



- accessory table includes frame, tabletop and graphics (2 pieces)
- tabletop offered in black
- compatible with Embrace frames 3 quads high
- backwall not included
- comes with carry bag

#### **EMBRACE SHELVING**









#### **BRIDGE CONNECTOR**



- bridge connector uses a simple S-shape connection
- simply slip on the frames and tighten
- two connectors recommended per side

- shelf supports 10 lbs
- compatible with Embrace frames 3 quads high
- perfect for displaying lightweight products or giveaways
- backwall not included
- comes with carry bag

### BRIDGE LIGHT/LIGHT KIT





- illuminate the Embrace Bridge with a Light Kit
- call attention to your display and stand out
- kit includes 3 lights
- comes with carry bag

#### **EMBRACE BRIDGE**



- bridge includes frame and graphics (2 pieces)
- compatible with Embrace frames 3 quads high
- accent adds dimension and additional messaging opportunity
- backwalls not include
- comes with carry back

#### assembled dimensions code ЕМВ-ММ (a) 24.48"w x 29.92"h x 2.76"d Embrace Monitor Mount Embrace Table EMB-TBL-BLACK (L) 14.96"w x 38.66"h x 47.25"d EMB-EXT-SHLF-K-1 EMB-EXT-SHLF-K-2 Embrace Shelving @\_ 26.41"w x 9.88"d Embrace Bridge EMB-BRIDGE-CONNECTOR O\_ N/A EMB-BRIDGE-LT EMB-BRIDGE-LT-KIT Embrace Bridge Light/ @\_ 30"w x 1.5"h x 6"d Embrace Bridge EMB-BRIDGE (a) 30.71"w x 7.90"h x 88.15"d







## Bright & Impactful

The Backlit Embrace™ display system is revolutionary! The patented light system is simple to use and provides bright, even light throughout the display. This display is guaranteed to attract attention at any trade show or in any interior space.





display pops up in minutes



simple-to attach LED lights



easy push-fit fabric graphics go into channel

### Details

- patented LED lights are simple to attach & provide even, bright white lighting
- lightweight, white aluminum frame (same frame as non-illuminated kits)
- supports a single or double-sided backlit push-fit fabric graphic with end caps
- comes with OCX hard case for ultimate protection during transport & storage

Backlighting kits also available a la carte!

### Size Options

| size                | code  | assembled dimensions   |
|---------------------|---|--|
| 5' tabletop         | EMB-BL-2X2-S  | (a) 59.81"w x 60"h x 14.5"d  |
| 2 1/2' full height  | EMB-BL-1X3-S  | (a) 31.25"w x 88.94"h x 23.25"d  |
| 5' full height      | EMB-BL-2X3-S  | (i)_ 59.81"w x 88.94"h x 23.25"d   |
| 7 1/2' full height  | EMB-BL-3X3-S  | (i) 88.5"w x 88.94"h x 23.25"d   |
| 10' full height     | EMB-BL-4X3-S  | (i)_ 117"w x 88.94"h x 23.25"d   |
| 12 1/4' full height | EMB-BL-5X3-S  | (i)_ 146"w x 88.94"h x 23.25"d   |
| 20' wide            | EMB-BL-8X3-S  | (a) 230.31"w x 88.94"h x 23.25"d   |
|                     | 5' tabletop<br>2 1/2' full height<br>5' full height<br>7 1/2' full height<br>10' full height<br>12 1/4' full height | 5' tabletop EMB-BL-2X2-S 2 1/2' full height EMB-BL-1X3-S 5' full height EMB-BL-2X3-S 7 1/2' full height EMB-BL-3X3-S 10' full height EMB-BL-4X3-S 12 1/4' full height EMB-BL-5X3-S |







## Whick & Simple

The Embrace™ Lite display features an economy, lightweight collapsible frame, channel bars that hold the push-fit fabric graphic and portable carry bag. Embrace Lite is available in 71/2' and 10' wide sizes. No tools are required for assembly. Simply expand the frame, attach the channel bars, attach the fabric graphics and you're done!

# An economy push-fit fabric display




lightweight frame assembles without tools



perimeter channel bars connect together with ease



stabilizer feet and carry bag included



comes in two sizes

### Size Options

| size               | code                                  | assembled dimensions                |
|--------------------|---------------------------------------|-------------------------------------|
| 7 1/2' full height | EMB-LITE-3X3FG-S<br>EMB-LITE-3X3FGE-S | <u>ெ</u> 88.5"w x 88.63"h x 13.54"d |
| 10' full height    | EMB-LITE-4X3FG-S<br>EMB-LITE-4X3FGE-S | 117.5"w x 88.63"h x 13.54"d         |
















## Polished & Versatile

The Xclaim<sup>™</sup> fabric popup system features super stretch push-fit fabric graphics that come preattached to the collapsible frame to create sleek, polished displays. Displays are available in a variety of sizes and configurations, and the multitude of placement possibilities of the push-fit fabric graphics are endless and customizable! Using a lightweight magnetic collapsible frame, Xclaim displays require no tools for assembly, are portable, durable and set up and pack down fast.






frame is lightweight and portable




magnetic arms for simply assembly



graphics adhere to hubs using push-fit technology



add an optional shelf, available in four color options



lightweight & portable, making transport easy



optional upgrade - Lumina 200 light







5' tabletop XCLM-2X2-K1



XCLM-2X2-K2



5' tabletop XCLM-2X2-K3



XCLM-2X2-K4

| size        | code        | assembled dimensions                |
|-------------|-------------|-------------------------------------|
| 5' tabletop | XCLM-2X2-K1 | <u>⊚</u> 59.11"w x 59.42"h x 12.8"d |
| 5' tabletop | XCLM-2X2-K2 | <u>ெ</u> 59.11"w x 59.42"h x 12.8"d |
| 5' tabletop | XCLM-2X2-K3 | <u>ெ</u> 59.11"w x 59.42"h x 12.8"d |
| 5' tabletop | XCLM-2X2-K4 | <u>ெ</u> 59.11"w x 59.42"h x 12.8"d |





### Full Height Lits







2 1/2' full height display XCLM-1X3-K2



2 1/2' full height display XCLM-1X3-K3



2 1/2' full height display XCLM-1X3-K4





| size               | code        | assembled dimensions                |
|--------------------|-------------|-------------------------------------|
| 2 1/2' full height | XCLM-1X3-K1 | (a) 30.30"w x 88.23"h x 12.8"d      |
| 2 1/2' full height | XCLM-1X3-K2 | <u>⊚</u> 30.30"w x 88.23"h x 12.8"d |
| 2 1/2' full height | XCLM-1X3-K3 | (a) 30.30"w x 88.23"h x 12.8"d      |
| 2 1/2' full height | XCLM-1X3-K4 | <u>⊚</u> 30.30"w x 88.23"h x 12.8"d |
| 5' full height     | XCLM-2X3-K1 | <u>ெ</u> 59.11"w x 88.23"h x 12.8"d |
| 5' full height     | XCLM-2X3-K1 | <u>ெ</u> 59.11"w x 88.23"h x 12.8"d |





### Full Height ?



7 1/2' full height display XCLM-3X3-K1



7 1/2' full height display XCLM-3X3-K2




7 1/2' full height display XCLM-3X3-K3



7 1/2' full height display XCLM-3X3-K4



7 1/2' full height display XCLM-3X3-K5



XCLM-3X3-K6







### Full Height Lits







| size               | code        | assembled dimensions                   |
|--------------------|-------------|--|
| 7 1/2' full height | XCLM-3X3-K1 | <u>ெ</u> 87.92"w x 88.23"h x 12.8"d    |
| 7 1/2' full height | XCLM-3X3-K2 | <u>ெ</u> 87.92"w x 88.23"h x 12.8"d    |
| 7 1/2' full height | XCLM-3X3-K3 | <u>ெ</u> 87.92"w x 88.23"h x 12.8"d    |
| 7 1/2' full height | XCLM-3X3-K4 | <u>ெ</u> 87.92"w x 88.23"h x 12.8"d    |
| 7 1/2' full height | XCLM-3X3-K5 | <u>ര</u> _ 87.92"w x 88.23"h x 12.8"d  |
| 7 1/2' full height | XCLM-3X3-K6 | <u>ര</u> _ 87.92"w x 88.23"h x 12.8"d  |
| 10' full height    | XCLM-4X3-K1 | <u>ര</u> _ 116.72"w x 88.23"h x 12.8"d |
| 10' full height    | XCLM-4X3-K2 | <u>ெ</u> 116.72"w x 88.23"h x 12.8"d   |
| 10' full height    | XCLM-4X3-K3 | <u>െ</u> 116.72"w x 88.23"h x 12.8"d   |





### Full Height Li



10' full height display XCLM-4X3-K4



10' full height display XCLM-4X3-K5



10' full height display XCLM-4X3-K6



add an optional shelf, available in four color options









black mahogany natural

| size            | code        | assembled dimensions            |
|-----------------|-------------|---------------------------------|
| 10' full height | XCLM-4X3-K4 | (a) 116.72"w x 88.23"h x 12.8"d |
| 10' full height | XCLM-4X3-K5 | ்டு 116.72"w x 88.23"h x 12.8"d |
| 10' full height | XCLM-4X3-K6 |                                 |





## Pyramid Lits



7' display XCLM-3QP-K1



7' display XCLM-3QP-K2



10' display XCLM-6QP-K1




10' display XCLM-6QP-K2



14' full height display XCLM-10QP-K1



14' full height display XCLM-10QP-K2



14' full height display XCLM-10QP-K3

| size code       |              | assembled dimensions                    |  |
|-----------------|--------------|---|--|
| 3120            | couc         | assembled afficiations                  |  |
| 7' full height  | XCLM-3QP-K1  | ்டி 83.51"w x 63.14"h x 12.8"d          |  |
| 7' full height  | XCLM-3QP-K2  | <u></u> 83.51"w x 63.14"h x 12.8"d      |  |
| 10' display     | XCLM-6QP-K1  | 124.25"w x 83.51"h x 12.8"d             |  |
| 10' display     | XCLM-6QP-K2  | 124.25"w x 83.51"h x 12.8"d             |  |
| 14' full height | XCLM-10QP-K1 | <u></u> 164.99"w x 103.88"h x 12.8"d    |  |
| 14' full height | XCLM-10QP-K2 | <u></u> 164.99"w x 103.88"h x 12.8"d    |  |
| 14' full height | XCLM-10QP-K3 | <u>ര</u> _ 164.99"w x 103.88"h x 12.8"d |  |













## Reliable & Durable

This fully magnetic popup display system provides a graphic or hook & loop receptive fabric backwall. Coyote™ popup displays require no tools for assembly, are portable, versatile, durable and easy to use. The Coyote line features a plethora of accessory options to add such as shelves, monitor mounts and case-to-counter conversion kits and graphics.





frame is lightweight



magnetic arms for



rollable graphic panels adhere effortlessly using magnets

### fabric choices

All Coyote popup display systems are available with printed graphic murals or "hook & loop-friendly" fabric panels of your choice. Actual fabric color may vary slightly.

#### **REGAL - SMOOTH EXHIBIT & DISPLAY FABRIC**











#### PREMIER - RIBBED EXHIBIT & DISPLAY FABRIC









R28 persian blue R29 beach R31 eco green R30 maroon

















## Popup Display Size Uptions



4'w tabletop COY-KKG-1X1-C




6'w tabletop COY-KKG-2X1-C



6'w tabletop COY-KKG-2X2-C



8'w tabletop COY-KKG-3X2-C



6'w full height slim-line display system COY-KKG-2X3-C



8'w full height standard display system COY-KKG-3X3-C



8'w serpentine full height display system COY-KKG-ST-8



10'w full height standard display system COY-KKG-4X3-C



11'w serpentine full height display system COY-KKG-ST-10



11'w standard horseshoe full height exhibit system COY-KKG-HS



17'w deluxe horseshoe full height exhibit system COY-KKG-DHS



full height exhibit system COY-KKG-GW



full height exhibit system COY-KKG-SPNT







## Accessorize



#### INTERNAL SHELF KIT

- presents products or literature
- comes with 2 clear acrylic shelves to be used horizontally or at  $45^{\circ}$  angles
- max capacity per shelf = 15 lbs, max per quadrant = 45 lbs
- for use with curved frame only
- lighting package available (not to be stored with display)



#### MONITOR MOUNT

- fully integrates with straight or curved Coyote  $\mbox{^{TM}}$  systems
- one panel cut to fit the monitor\*
- VESA bolt compatible
- · max weight = 50 lbs
- LCD max size = 23"

## Convert your counter!



### OCX

- premium latches for maximum strength
- roto molded transit case
- built in wheels, handle
- UPS approved
- optional wood counter available (see p. 154)



ROLL WRAP

- available in carpet or graphic
- converts OCX to a counter
- polymer counter surface exposed
- optional wood counter top can be added in your choice of silver, black, mahogany or natural



#### STRETCH WRAP

- stretch fabric pullover
- converts OCX to a counter
- polymer counter surface covered by fabric

| size/name            | code          | assembled dimensions               |
|----------------------|---------------|------------------------------------|
| 4' wide tabletop     | COY-KKG-1X1-C | <u></u>                            |
| 6' wide tabletop     | COY-KKG-2X1-C | <u>⊚</u> 73"w x 30.63"h x 19.25"d  |
| 6' wide tabletop     | COY-KKG-2X2-C | <u>⊚</u> 73"w x 59.38"h x 19.25"d  |
| 8' wide tabletop     | COY-KKG-3X2-C | <u>ெ</u> 97.25"w x 59.38"h x 25"d  |
| 6' wide full height  | COY-KKG-2X3-C | <u>⊚</u> 73"w x 87.56"h x 19.25"d  |
| 8' wide full height  | COY-KKG-3X3-C | <u>ெ</u> 97.25"w x 87.56"h x 25"d  |
| 8' wide serpentine   | COY-KKG-ST-8  | <u>ெ</u> 102"w x 87.56"h x 20.25"d |
| 10' wide full height | COY-KKG-4X3-C | <u>ெ</u> 118"w x 87.56"h x 36.5"d  |
| 11' wide serpentine  | COY-KKG-ST-10 | <u>ெ</u> 129"w x 87.56"h x 22"d    |

| size/name                   | code         | assembled dimensions                   |
|-----------------------------|--------------|--|
| 11' wide standard horseshoe | COY-KKG-HS   | <u>ெ</u> 113"w x 87.56"h x 54"d        |
| 17' wide deluxe horseshoe   | COY-KKG-DHS  | <u>ര</u> ്_ 193.5"w x 87.56"h x 59.5"d |
| 20' wide gullwing           | COY-KKG-GW   | <u>⊚</u> 45.5"w x 30.63"h x 12.5"d     |
| 20' wide serpentine         | COY-KKG-SPNT | <u>⊚</u> 73"w x 30.63"h x 19.25"d      |
| internal shelf kit          | COY-IS-CK    | <u>ര</u> ്_ 73"w x 59.38"h x 19.25"d   |
| monitor mount               | COY-MM       | <u>ெ</u> 97.25"w x 59.38"h x 25"d      |
| ocx                         | осх          | <u>ெ</u> 73"w x 87.56"h x 19.25"d      |
| OCX roll wrap               | OCX-C2C-G    | <u>ெ</u> 97.25"w x 87.56"h x 25"d      |
| OCX stretch wrap            | OCX-SW-G     | <u>ெ</u> 102"w x 87.56"h x 20.25"d     |
|                             |              |  |














## Unique & Functional

Modulate® allows for customized configurations of banners and backwalls with the use of **MAGNETIZED** frames. Aluminum tube frames are coupled with zipper pillowcase fabric graphics to create versatile, eye-catching displays.

### mix and match multiple uniquely shaped banners

CHOOSE FROM CONVEX, CONCAVE AND STRAIGHT
























Simply assemble frames, add graphics and place desired frames next to one another!

magnetized connection





high-powered internal magnets for connection of frames







# Mix of Match

### **CONVEX & CONCAVE SHAPED BANNERS**







BANNER 2



BANNER 3



BANNER 4



BANNER 5



BANNER 6

### Size Options

| size/name | code            | assembled dimensions                  |
|-----------|-----------------|---------------------------------------|
| Banner 1  | MOD-FRM-01-M-TL | <u>്</u> 60"w x 96"h x 19"d           |
| Banner 2  | MOD-FRM-02-M-TL | <u>ര</u> ് 60"w x 96"h x 19.3"d       |
| Banner 3  | MOD-FRM-03-M-TL | <u>ര</u> ്_ 35"w x 96"h x 17.72"d     |
| Banner 4  | MOD-FRM-04-M-TL | <u>ര</u> ്_ 35"w x 96"h x 17.72"d     |
| Banner 5  | MOD-FRM-05-M-TL | <u>ெ</u> 112.58"w x 92.36"h x 31.23"d |
| Banner 6  | MOD-FRM-06-M-TL | (a) 45.74"w x 96"h x 17.72"d          |
| Banner 7  | MOD-FRM-07-M-TL | ്ര_ 90.78"w x 92"h x 17.72"d          |
| Banner 8  | MOD-FRM-08-M-TL | (a)                                   |
| Banner 9  | MOD-FRM-09-M-TL | (a) 66.74"w x 96"h x 17.72"d          |
| Banner 10 | MOD-FRM-10-M-TL | (a) 32.74"w x 96"h x 17.72"d          |
| Banner 11 | MOD-FRM-11-M-TL | (a) 43.74"w x 92"h x 17.72"d          |
| Banner 12 | MOD-FRM-12-M-TL | @_ 96.34"w x 48.39"h x 17.72"d        |
| Banner 13 | MOD-FRM-13-M-TL | (a) 48.74″w x 96″h x 17.72″d          |
| Banner 14 | MOD-FRM-14-M-TL | <u>ര</u> 96.7″w x 96″h x 17.7″d       |

#### MODULATE COUNTER



- magnetic, tubular frame with snap buttons
- fabric graphic attaches via hook and loop around the frame & zips in the back
- internal shelf provides area to store materials
- portable carry bag makes transport simple
- counter top is available in your choice of four color options

| code       | assembled dimensions       |
|------------|----------------------------|
| MOD-CNTR-M | (a) 31.5"w x 40"h x 23.5"d |








## Design Your Own Combinations

### STRAIGHT BANNERS







**BANNER 8** 



BANNER 9



**BANNER 10** 



**BANNER 11** 



**BANNER 12** 



**BANNER 13** 



**BANNER 14** 

### Accessorize

### MODULATE DOOR



door handle

### ACCENT LADDERS THE



assembled dimensions

### Add to the control of the









# Reconfigure For Your Needs!

If you have a tradeshow schedule where you have multiple size spaces to plan for, Modulate® pre-defined 30' inline kits can reconfigure easily into smaller exhibit sizes with no extra parts or packaging! **MAGNETIC** frames connect quickly and easily. **Maximize your value in a versatile, reconfigurable system.** 



#### INTO A 20' INLINE



#### OR TWO 10' INLINE DISPLAYS







## Reconfigure For Your Needs!





MOD-20-01-M-TL
Kit includes banners 3, 6, 5,6

#### OR TWO 10' INLINE DISPLAYS



MOD-10-01-M-TL Kit includes

banners 4, 6, 3

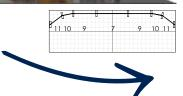


MOD-10-02-M-TL Kit includes banners 6. 4. 3

### Modulate uses universal, patented magnetic connectors!







INTO A 20' INLINE



MOD-20-03-M-TL
Kit includes banners 11, 10, 7, 10, 11

#### OR TWO 10' INLINE DISPLAYS



MOD-10-05-M-TL Kit includes banners 11, 10, 11



MOD-10-06-M-TL Kit includes banners 9 & 10













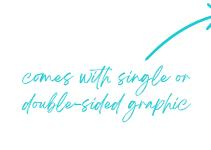
## Sleek & Portable

Formulate® Essential banner displays feature basic tubular frames coupled with pillowcase fabric graphics. The economy tube frames come with a one year limited warranty. Simply pull the graphic over the frame.



- standard depth = 14.75"
- offered in seven widths
- straight aluminum tube frame
- rounded corners
- bungee cords for easy assembly
- sturdy feet anchor the display
- comes with single or double-sided pillowcase fabric graphic
- comes with carry bag

| code            | width  | height | assembled dimensions        |
|-----------------|--------|--------|-----------------------------|
| FMLT-E-S-600-2  | 23.5"  | 91.63" | ்டு_ 25"w x 92"h x 15"d     |
| FMLT-E-S-800-2  | 31.5"  | 91.63" | <u>⊚</u> 33"w x 92"h x 15"d |
| FMLT-E-S-850-2  | 33.5"  | 91.63" | (a) 35″w x 92″h x 15″d      |
| FMLT-E-S-920-2  | 36.5"  | 91.63" | (a) 37.75"w x 92"h x 15"d   |
| FMLT-E-S-1000-2 | 39.5"  | 91.63" | (a) 40.9"w x 92"h x 15"d    |
| FMLT-E-S-1200-2 | 47.25" | 91.63" | (a) 48.75"w x 92"h x 15"d   |
| FMLT-E-S-1500-2 | 59"    | 91.63" | ്ര_ 60.5"w x 92"h x 15"d    |





bungee corded poles allow for simple assembly



easy-to-apply pillowcase fabric graphics







## Essential Displays

### FORMULATE ESSENTIAL TABLETOP DISPLAYS

- Formulate® Essential Tabletop economy aluminum tube frames feature bungee cords, rounded corners and come with a one year limited warranty
- simply pull the pillowcase fabric graphic over the frame and zip
- all displays have an overall height of 5' and fit on an 8' wide table and come with a canvas carry bag

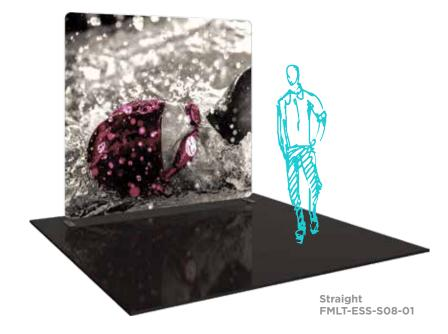
| size        | code            | assembled dimensions                 |
|-------------|-----------------|--------------------------------------|
| 8' tabletop | FMLT-ESS-STT-01 | <u>ெ</u> 72.25"w x 60.25"h x 17.75"d |



### FORMULATE ESSENTIAL 8' DISPLAYS

- Formulate® Essential 8' economy aluminum tube frames feature bungee cords, rounded corners and come with a one year limited warranty
- simply pull the pillowcase fabric graphic over the frame and zip
- all displays come with a canvas carry bag

| size        | code            | assembled dimensions             |
|-------------|-----------------|----------------------------------|
| 8' straight | FMLT-ESS-S08-01 | (a)_ 98.75"w x 89.25"h x 17.75"d |



Ensy-to-apply pillowense fabric graphics!








## Essential Displays

### FORMULATE ESSENTIAL 10' DISPLAYS


- Formulate® Essential 10' economy aluminum tube frames feature bungee cords, rounded corners and come with a one year limited warranty
- simply pull the pillowcase fabric graphic over the frame and zip
- all displays come with a canvas carry bag

| size                  | code            | assembled dimensions             |
|-----------------------|-----------------|----------------------------------|
| 10' straight          | FMLT-ESS-S10-01 | (a) 98.75″w x 89.25″h x 17.75″d  |
| 10' serpentine curved | FMLT-E-SC10-01  | <u>(0</u> 121″w × 89.25″h × 19″d |





Eungee corded poles allow for simple assembly













# Stylish & Functional

Sophisticated yet simple, Formulate® Master 8', 10', 12', 15' and 20' Straight, Horizontal Curved, Vertical Curved and Serpentine Curved backwalls combine pillowcase fabric graphics with lightweight aluminum tube frames. Formulate Master displays are more sophisticated and robust than Formulate Essential backwalls and are designed to support a variety of accent ladders and connectors.

### choose a backwall shape and size

STRAIGHT, HORIZONTAL CURVED, VERTICAL CURVED AND SERPENTINE CURVED



**STRAIGHT** - 8', 10', 12', 15', 20' wide



HORIZONTAL CURVED



**VERTICAL CURVED** - 8'. 10'. 20' wide

- 8'. 10'. 20' wide



SERPENTINE CURVED - 20' wide only

Formulate displays add a professional, timeless and stylish appearance!



aluminum tube frames are lightweight for easy push-button assembly



simply pull the zipper pillowcase fabric graphics over the frame









## Accessorize

First, choose from Formulate Master 10', 12', 15' & 20' backwalls. Then accessorize to add functionality, shelving and areas for more messaging.

Formulate Master backwall accents provide enhanced functionality and real estate for messaging. Choose from unique and designer options including shelving, surface areas, monitor displays and additional space for messaging.





### Impress and add function to your Formulate backwall!

### Accent Ladders



ACCENT 01
Pillowcase fabric



ACCENT 02



Three 20"w shelves and top and bottom printed infill panels



ACCENT 03



Choice of right-hand or left-hand arm tables, no table, top and bottom printed infill panels; fits a medium sized monitor\*



ACCENT 04

Features a 36"w table top, top and bottom hook & loop applied printed fabric graphics and hardware mounts for a medium sized monitor.\*



ACCENT 07

Two 30"w shelves and a 36"w fabric counter adds space for small products to be displayed with style

## Add illumination! LED display lighting options available













The Formulate® Master Backwall Connector is an ideal accessory to connect two 10' or 20' Formulate backwalls. It features a pillowcase fabric graphic and connects easily to create the appearance of one seamless display.



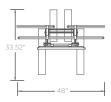


### Turn your Formulate backwall into one seamless display



#### **CONNECTOR 03**

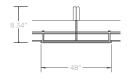
Pillowcase fabric graphic and monitor mounts for a medium sized monitor\*





**CONNECTOR 04** 

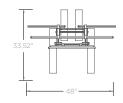
Pillowcase fabric graphic





**CONNECTOR 05** 

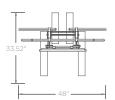
Pillowcase fabric graphic and monitor mounts for a medium sized monitor\*





**CONNECTOR 07** 

Pillowcase fabric graphic and monitor mount for a medium sized monitor\*



| name               | code         | assembled dimensions                |
|--------------------|--------------|-------------------------------------|
| Backwall Connector | FMLT-WBWC    | (a) 48"w x 92.28"h x 33.52"d        |
| Connector 03       | FMLT-WBWC-03 | (a) 48"w x 92.28"h x 33.52"d        |
| Connector 04       | FMLT-WBWC-04 | 48"w x 97.05"h x 8.34"d             |
| Connector 05       | FMLT-WBWC-05 | (a)_ 48"w x 92.25"h x 33.52"d       |
| Connector 07       | FMLT-WBWC-07 | <u>O</u> _ 48"w x 92.63"h x 33.52"d |





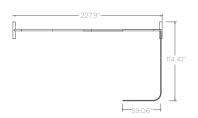




## Add a Backwall Accent

#### BACKWALL ACCENT 04

- curved
- L-shaped pillowcase divider walls attach to any Formulate Master Straight backwall

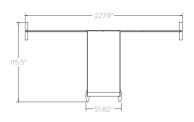






#### **BACKWALL ACCENT 05\***

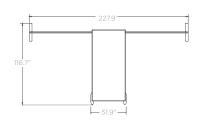
- L-shaped pillowcase fabric graphic attaches to any Formulate Master Straight style backwall
- 48.82"w tabletop included on interior of accent





#### **BACKWALL ACCENT 06\***

- one straight and one curved panel connect and attach to any Formulate Master Straight style backwall
- 44.94"w x 41.18"h x 14"d laminate counter included on interior of accent provides lockable storage





| name               | code              | assembled dimensions                  |
|--------------------|-------------------|---------------------------------------|
| Backwall Accent 04 | FMLT-WBWA-04C-L/R | <u>○</u> 59.06"w x 35.43"h x 114.41"d |
| Backwall Accent 05 | FMLT-WBWA-05      | <u>⊚</u> 51.82"w x 96.87"h x 103.65"d |
| Backwall Accent 06 | FMLT-WBWA-06      | 51.9"w x 98.99"h x 107.47"d           |





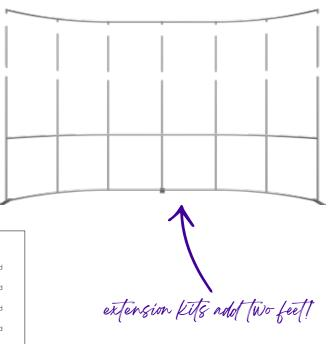





#### FORMULATE MASTER HEIGHT EXTENDERS

Add height and additional space for messaging with an 8', 10' or 20' wide Horizontal Curved or Straight Extension Kit! Create stunning 10' tall backwall. Convert


| your 8' backwall to a 10<br>extension kit or buy a 10 |                    |                                    |
|---|--------------------|------------------------------------|
| name  | code               | assembled dimensions               |
| 8' / 10' Straight                                     | FMLT-10FT-EXT-3    | <u>ெ</u> 1.37"w x 30.34"h x 1.16"d |
| 8' Horizontal Curved                                  | FMLT-10FT-EXT-3-HC | <u>ெ</u> 1.37"w x 30.34"h x 1.16"d |
| 10' Horizontal Curved                                 | FMLT-10FT-EXT-4-HC | <u>ெ</u> 1.37"w x 30.34"h x 1.16"d |
| 20' Straight  | FMLT-10FT-EXT-5    | <u>ெ</u> 1.37"w x 30.34"h x 1.16"d |
| 20' Horizontal Curved                                 | FMLT-10FT-EXT-7-HC | <u>⊚</u> 1.37"w x 30.34"h x 1.16"d |



### Take your exhibit to new heights!



20'W X 10'H KITS HORIZONTAL & STRAIGHT



10'W X 10'H KITS



8'W X 10'H KITS HORIZONTAL & STRAIGHT

| HORIZONTAL | & | STRAIGHT |
|------------|---|----------|

| name                            | code        | assembled dimensions                  |
|---------------------------------|-------------|---------------------------------------|
| 20'w Extended Height Horizontal | FMLT-WH2010 | <u></u>                               |
| 20'w Extended Height Straight   | FMLT-WS2010 | <u>A</u> 234.75"w x 120.5"h x 25.59"d |
| 10'w Horizontal                 | FMLT-WH1010 | <u>ெ</u> 111.84"w x 120.5"h x 22.37"d |
| 10'w Straight                   | FMLT-WS1010 | <u>ெ</u> 116.69"w x 120.5"h x 17.72"d |
| 8'w Horizontal                  | FMLT-WH0810 | <u>ெ</u> 90.12"w x 120.5"h x 17.9"d   |
| 8'w Straight                    | FMLT-WS0810 | <u>ெ</u> 92.78"w x 120.5"h x 17.72"d  |











# Vibrant & Onzaling

Formulate® Backlit kits feature a 50mm straight tubular frame, LED curtain lights, which attach at the top and bottom of the frame, and a pillowcase stretch fabric graphic.

#### FORMULATE BACKLIT KITS





### Illuminate and draw attention!



#### Details

- offered in 3', 5' & 8' widths, all 8'h
- tube frames feature spigot assembly
- LED light curtains attach to the frame
- pillowcase fabric graphic slips over frame
- ships in OCE-2 case

### Size Options

8' Backlit kit

| name           | code           | assembled dimensions             |
|----------------|----------------|----------------------------------|
| 3' Backlit kit | FMLT-BL-WS3-01 | <u>⊚</u> 34.69"w x 92"h x 25.59" |
| 5' Backlit kit | FMLT-BL-WS5-01 |                                  |

<u>⊚</u> 90"w x 92"h x 26.63"d

FMLT-BL-WS8-01

illuminated LED light curtain



Set up the frame

Add the LED curtain lights

Slip on the fabric graphic



## Versatile & Simple

#### FORMULATE LITE

### Details


- portable, versatile 8' by 10' fabric back drop
- converts easily fromlandscape/horizontal to portrait/vertical configuration
- sturdy, lightweight 30mm aluminum frame with push-buttons
- fabric graphic stretches over the corners of the frame to attach
- comes with carry bag



Portrait or landscape

orientation





#### FORMULATE TABLETOP



### Details

- straight and vertical curved configurations
- tube frames feature snap button connections
- pillowcase fabric graphic slides over the frame

### Size Options


| name        | code         | assembled dimensions                 |
|-------------|--------------|--------------------------------------|
| tabletop 01 | FMLT-WTT-V01 | (a) 61.96"w x 45.36"h x 15.72"d      |
| tabletop 03 | FMLT-WTT-V03 | <u>⊚</u> 61.96"w x 45.49"h x 25.19"d |
| tabletop 04 | FMLT-WTT-S01 | (a) 64.72"w x 46.81"h x 17.71"d      |

















## Modern & Sophisticated

Formulate® Designer Series exhibits and structures feature unique stylistic elements, making them modern and sophisticated. Kits couple lightweight aluminum frames with push-fit and zipper pillowcase fabric graphics.





aluminum tube frames are lightweight for easy push-button assembly



aluminum tube frames are lightweight for easy push-button assembly



kits come in OCE-2, OCH or OCL hard shipping cases



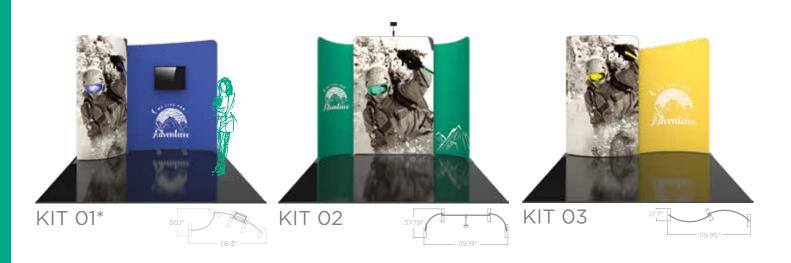






#### 10' FORMULATE DESIGNER SERIES

Formulate® Designer Series 10' displays have unique stylistic features and shapes, are portable and easy to assemble. Aluminum tube frames feature snap-buttons and are coupled with zipper pillowcase fabric graphics. Displays come in portable, wheeled transit cases.





|        | 1             | 1                                      |
|--------|---------------|--|
| name   | code          | assembled dimensions                   |
| kit 01 | FMLT-DS-10-01 | <u>ெ</u> 116.3"w x 97.42"h x 50.1"d    |
| kit 02 | FMLT-DS-10-02 | <u>ெ</u> 119.19"w x 105.41"h x 37.79"d |
| kit 03 | FMLT-DS-10-03 | <u>ெ</u> 119.95"w x 98.36"h x 17.7"d   |
| kit 04 | FMLT-DS-10-04 | <u>ெ</u> 120.01"w x 98.17"h x 41.6"d   |
| kit 05 | FMLT-DS-10-05 | <u>ெ</u> 116.9"w x 98.27"h x 29.8"d    |
| kit 06 | FMLT-DS-10-06 | 116.76"w x 98.62"h x 35.59"d           |








### Stand out with unique styling features!





| name   | code          | assembled dimensions                |
|--------|---------------|-------------------------------------|
| kit 07 | FMLT-DS-10-07 | <u>ெ</u> 118.2"w x 98.22"h x 28.2"d |
| kit 08 | FMLT-DS-10-08 | <u>ெ</u> 117.2"w x 97.41"h x 32.5"d |
| kit 09 | FMLT-DS-10-09 | <u>ெ</u> 118.4"w x 98.32"h x 28.5"d |
| kit 10 | FMLT-DS-10-10 | <u>ெ</u> 115.4"w x 98.28"h x 36.5"d |
| kit 11 | FMLT-DS-10-11 | <u>ெ</u> 11.1"w x 96"h x 50.7"d     |
| kit 13 | FMLT-DS-10-13 | <u>ெ</u> 114"w x 90.89"h x 25.59"d  |







#### 20' FORMULATE DESIGNER SERIES


Formulate® Designer Series 20' & 30' inline exhibits feature unique stylistic elements, making them modern and sophisticated. Formulate Designer Series structures couple lightweight aluminum tube frames with stretch, zipper pillowcase fabric graphics.











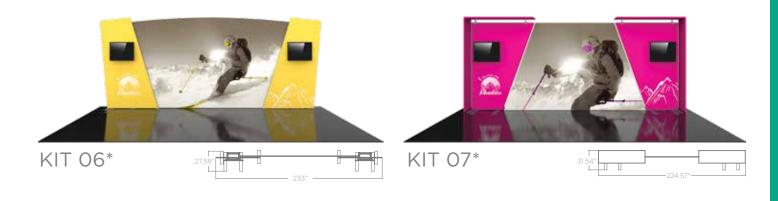
| name   | code          | assembled dimensions                 |
|--------|---------------|--------------------------------------|
| kit 01 | FMLT-DS-20-01 | <u>ெ</u> 226.4"w x 96"h x 29.33"d    |
| kit 02 | FMLT-DS-20-02 | <u>ര</u> _ 230"w x 96"h x 40"d       |
| kit 03 | FMLT-DS-20-03 | <u>ര</u> _ 227"w x 96"h x 40.75"d    |
| kit 04 | FMLT-DS-20-04 | <u>ெ</u> 234.77"w x 96"h x 17.72"d   |
| kit 05 | FMLT-DS-20-05 | <u>⊚</u> 234.75"w x 98.41"h x 39.2"d |

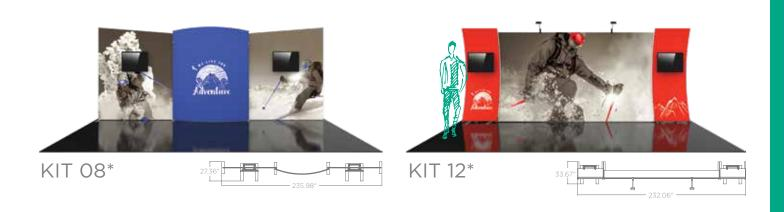






### Professional exhibit solutions!







| name   | code          | assembled dimensions                 |
|--------|---------------|--------------------------------------|
| kit 06 | FMLT-DS-20-06 | <u>ெ</u> 233"w x 96"h x 27.58"d      |
| kit 07 | FMLT-DS-20-07 | <u>ெ</u> 224.57"w x 96"h x 31.54"d   |
| kit 08 | FMLT-DS-20-08 | <u>ெ</u> 235.98"w x 96"h x 27.36"d   |
| kit 12 | FMLT-DS-20-12 | <u>ര</u> _ 232.06"w x 96"h x 33.67"d |
| kit 13 | FMLT-DS-20-13 | <u>ര</u> _ 240"w x 96"h x 42.63"d    |

### Add lights, literature holders and accessories









#### 30' FORMULATE DESIGNER SERIES

Formulate® Designer Series 30' inline exhibits feature unique stylistic elements, making them modern and sophisticated. Formulate Designer Series structures couple lightweight aluminum tube frames with stretch, zipper pillowcase fabric graphics.


















| name   | code          | assembled dimensions                   |
|--------|---------------|--|
| kit O1 | FMLT-DS-30-01 | (a) 352.82″w x 91.97″h x 25.59″d       |
| kit 03 | FMLT-DS-30-03 | <u>(0</u> 350.07"w x 92"h x 36.04"d    |
| kit 04 | FMLT-DS-30-04 | <u>(0</u> 350.05"w x 91.84"h x 23.97"d |
| kit 05 | FMLT-DS-30-05 | <u>(0</u> 342.39"w x 96"h x 17.72"d    |
| kit 06 | FMLT-DS-30-06 | <u>⊙</u> 350"w x 92"h x 48"d           |

















# Dynamic & Commanding

Formulate® Fusion Island Exhibits combine organic and architectural shapes that elevate and accentuate a message and brand to stand out in any trade show or event environment. Fabric combines with form and function, creating organic and unique architectural structures that come with state-of-the-art zipper pillowcase fabric graphics.










## 20' x 20' Island Exhibit Lits









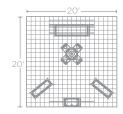
## 20' x 20' Island Exhibit Lits



#### **KIT 09**

- combines state-of-the-art zipper pillowcase fabric graphics with advanced lightweight aluminum tubing
- I-shaped structure features a roof-top that extends 18' into exhibit space
- structurally supported by laminated counter and anchors to two accent walls
- two double-sided fabric graphic walls set at a 45 degree angle

| name   | code      | assembled dimensions   |
|--------|-----------|------------------------|
| kit 09 | CFAB-K-09 | <u>O</u> 240"w x 240"d |

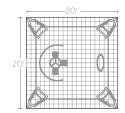




#### **KIT 10\***

- combines state-of-the-art zipper pillowcase fabric graphics with advanced lightweight aluminum tubing
- rounded corner 16' square hanging structure; requires rigging
- four 10' tall, 5' wide towers anchor to each corner
- each tower includes two medium monitor mounts\* which hold 32"-55" monitors
- semi-private fabric meeting space
- freestanding pillar-shaped fabric counter

| name   | code      | assembled dimensions   |
|--------|-----------|------------------------|
| kit 10 | CFAB-K-10 | <u>O</u> 240"w x 240"d |






#### KIT 11\*

- trapezoidal-shaped fabric structure rests above four mirrored trapezoidal-shaped corner towers
- four wood counters stand in front of towers
- four towers feature areas for large TV monitors facing the aisles; monitor mounts\* included
- two L-shaped fabric dividers for semi-private meetings

| name   | code      | assembled dimensions |
|--------|-----------|----------------------|
| kit 11 | CFAB-K-11 | 240"w x 240"d        |







## Add a Counter!

Formulate® counters couple lightweight hardware with state-of-the-art printed stretch silicone edge push-fit fabric graphics to create funky and functional reception stands.



| name      | code   | assembled dimensions             |
|-----------|--------|----------------------------------|
| Pillar    | W-01-C | <u>ெ</u> 31.5"w x 38"h x 15.75"d |
| Half moon | W-02-C | ്ര_ 42"w x 38"h x 18"d           |
| Ellipse   | W-03-C | <u>ெ</u> 46"w x 38"h x 20"d      |
| Bullet    | W-04-C | <u>ெ</u> 46"w x 38"h x 20"d      |
| Oval      | W-05-C | 47.28"w x 38"h x 23.75"d         |


| name   | code      | assembled dimensions               |
|--------|-----------|------------------------------------|
| Bar O2 | W-06-C-02 | <u>ெ</u> 83.5"w x 37.8"h x 34.13"d |
| Bar 03 | W-06-C-03 | <u>ெ</u> 110"w x 37.8"h x 24"d     |
| Bar 04 | W-06-C-04 | <u>ெ</u> 120"w x 37.8"h x 24"d     |
| Bar 05 | W-06-C-05 | <u>ெ</u> 120"w x 37.8"h x 24"d     |
| Bar 06 | W-06-C-06 | 120"w x 37.8"h x 24"d              |
| Bar 07 | W-06-C-07 | 120"w x 37.8"h x 24"d              |







## The industry's choice FOR CUSTOM DISPLAYS

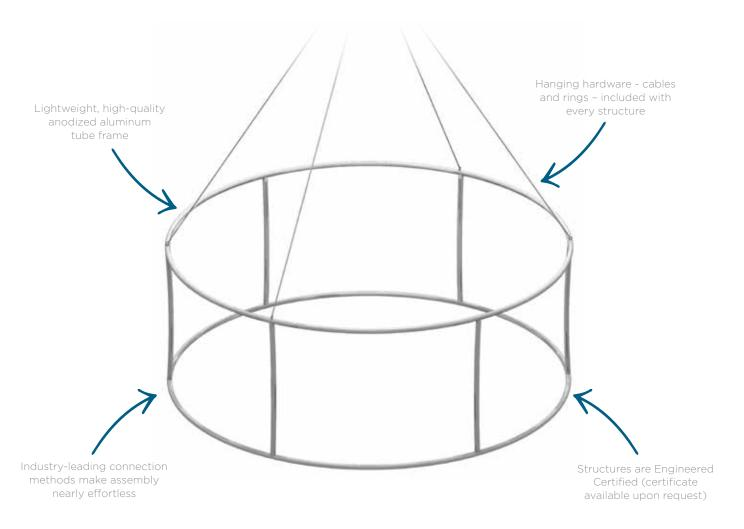


UNIQUELY DESIGNED | CUSTOM BUILT



# Impressive & Striking

Formulate® Hanging Structures and signs are ideal for attracting attention or for use as a focal point at an event or in an interior space by projecting messaging from all angles and drawing the eye to a brand! Available in three collections including Essential (economy), Master (midrange) and Custom (premium), it is easy to find the hanging sign that fits your need.



### graphic options

BLANK, SINGLE-SIDED, DOUBLE-SIDED AND ZIP-IN BLANK AND PRINTED BOTTOM PANELS



Fabric printing process provides G7 color-certified, SUPERIOR brilliant and vivid graphics

Tensioned, zippered pillowcase style fabric graphics are hand-sewn in North America, durable and dry-cleanable







# Essential Hanging Structures






double-sided graphic



bottom graphic

| size           | code           |
|----------------|----------------|
| 8' dia. x 2'h  | ESS-RNG-0802-2 |
| 8' dia. x 3'h  | ESS-RNG-0803-2 |
| 8' dia. x 4'h  | ESS-RNG-0804-2 |
| 10' dia. x 2'h | ESS-RNG-1002-2 |
| 10' dia. x 3'h | ESS-RNG-1003-2 |
| 10' dia. x 4'h | ESS-RNG-1004-2 |
| 12' dia. x 2'h | ESS-RNG-1202-2 |
| 12' dia. x 3'h | ESS-RNG-1203-2 |
| 12' dia. x 4'h | ESS-RNG-1204-2 |



#### **SQUARE**






double-sided graphic




bottom graphic

| size       | code           |
|------------|----------------|
| 8'w x 2'h  | ESS-SQU-0802-2 |
| 8'w x 3'h  | ESS-SQU-0803-2 |
| 8'w x 4'h  | ESS-SQU-0804-2 |
| 10'w x 2'h | ESS-SQU-1002-2 |
| 10'w x 3'h | ESS-SQU-1003-2 |
| 10'w x 4'h | ESS-SQU-1004-2 |
| 12'w x 2'h | ESS-SQU-1202-2 |
| 12'w x 3'h | ESS-SQU-1203-2 |
| 12'w x 4'h | ESS-SQU-1204-2 |









double-sided graphic



bottom graphic

| size       | code         |
|------------|--------------|
| 8'w x 2'h  | ESS-TRI-0802 |
| 8'w x 3'h  | ESS-TRI-0803 |
| 8'w x 4'h  | ESS-TRI-0804 |
| 10'w x 2'h | ESS-TRI-1002 |
| 10'w x 3'h | ESS-TRI-1003 |
| 10'w x 4'h | ESS-TRI-1004 |
| 12'w x 2'h | ESS-TRI-1202 |
| 12'w x 3'h | ESS-TRI-1203 |
| 12'w x 4'h | ESS-TRI-1204 |









# Master Hanging S

#### RING





20' diam. x 2'h/3'h/4'h/5'h/6'h



double-sided graphic



bottom graphic

#### **CUBE**





3'w x 3'h 4'w x 4'h 6'w x 6'h 8'w x 8'h 10'w x 10'h

\*illuminated cube also available

#### **SQUARE**



 $8'w \times 2'h/3'h/4'h/5'h/6'h$  $10'w \times 2'h/3'h/4'h/5'h/6'h$  $12'w \times 2'h/3'h/4'h/5'h/6'h$ 14'w x 2'h/3'h/4'h/5'h/6'h 16'w x 2'h/3'h/4'h/5'h/6'h 18'w x 2'h/3'h/4'h/5'h/6'h 20'w x 2'h/3'h/4'h/5'h/6'h




graphic



bottom graphic

#### TAPERED SQUARE





8'w x 2'h/3'h/4'h/5'h/6'h 10'w x 2'h/3'h/4'h/5'h/6'h 12'w x 2'h/3'h/4'h/5'h/6'h  $14'w \times 2'h/3'h/4'h/5'h/6'h$ 16'w x 2'h/3'h/4'h/5'h/6'h

 $18'w \times 2'h/3'h/4'h/5'h/6'h$ 20'w x 2'h/3'h/4'h/5'h/6'h









# Master Hanging Structures

#### TRIANGLE




8'w x 2'h/3'h/4'h/5'h/6'h 10'w x 2'h/3'h/4'h/5'h/6'h 12'w x 2'h/3'h/4'h/5'h/6'h 14'w x 2'h/3'h/4'h/5'h/6'h 16'w x 2'h/3'h/4'h/5'h/6'h 18'w x 2'h/3'h/4'h/5'h/6'h

20'w x 2'h/3'h/4'h/5'h/6'h



double-sided graphic



bottom graphic

#### **CONVEX TRIANGLE (SHIELD)**





double-sided graphic

8'w x 2'h/3'h/4'h/5'h/6'h 10'w x 2'h/3'h/4'h/5'h/6'h 12'w x 2'h/3'h/4'h/5'h/6'h 14'w x 2'h/3'h/4'h/5'h/6'h 16'w x 2'h/3'h/4'h/5'h/6'h 20'w x 2'h/3'h/4'h/5'h/6'h

#### PINWHEEL

8'w x 2'h/3'h/4'h/5'h/6'h


10'w x 2'h/3'h/4'h/5'h/6'h

12'w x 2'h/3'h/4'h/5'h/6'h

14'w x 2'h/3'h/4'h/5'h/6'h

16'w x 2'h/3'h/4'h/5'h/6'h


18'w x 2'h/3'h/4'h/5'h/6'h 20'w x 2'h/3'h/4'h/5'h/6'h





double-sided graphic

#### FOOTBALL





double-sided graphic

8'w x 2'h/3'h/4'h/5'h/6'h 10'w x 2'h/3'h/4'h/5'h/6'h 12'w x 2'h/3'h/4'h/5'h/6'h 14'w x 2'h/3'h/4'h/5'h/6'h 16'w x 2'h/3'h/4'h/5'h/6'h 18'w x 2'h/3'h/4'h/5'h/6'h 20'w x 2'h/3'h/4'h/5'h/6'h

#### **CURVE**



8'w x 2'h/3'h/4'h/5'h/6'h 10'w x 2'h/3'h/4'h/5'h/6'h 14'w x 2'h/3'h/4'h/5'h/6'h  $16'w \times 2'h/3'h/4'h/5'h/6'h$  $18'w \times 2'h/3'h/4'h/5'h/6'h$ 20'w x 2'h/3'h/4'h/5'h/6'h

#### PANEL



8'w x 2'h/3'h/4'h/5'h/6'h 10'w x 2'h/3'h/4'h/5'h/6'h 12'w x 2'h/3'h/4'h/5'h/6'h 14'w x 2'h/3'h/4'h/5'h/6'h 16'w x 2'h/3'h/4'h/5'h/6'h 20'w x 2'h/3'h/4'h/5'h/6'h







# Master Hanging Structures

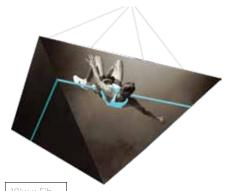
#### RECTANGLE





double-sided graphic

#### FOUR-SIDED PYRAMID



10'w x 5'h 12'w x 6'h 16'w x 8'h 20'w x 10'h

8'w x 2'h/3'h/4'h/5'h/6'h 10'w x 2'h/3'h/4'h/5'h/6'h

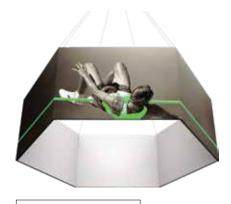
12'w x 2'h/3'h/4'h/5'h/6'h

14'w x 2'h/3'h/4'h/5'h/6'h

16'w x 2'h/3'h/4'h/5'h/6'h

18'w x 2'h/3'h/4'h/5'h/6'h 20'w x 2'h/3'h/4'h/5'h/6'h

#### RECTANGLE





double-sided graphic

#### DISC





graphic

8'w x 2'h/3'h/4'h/5'h/6'h 10'w x 2'h/3'h/4'h/5'h/6'h

12'w x 2'h/3'h/4'h/5'h/6'h 14'w x 2'h/3'h/4'h/5'h/6'h


16'w x 2'h/3'h/4'h/5'h/6'h

#### 8' diameter 10' diameter 12' diameter

14' diameter 16' diameter

20'diamet

#### S-CURVE



8'w x 2'h/3'h/4'h/5'h/6'h 10'w x 2'h/3'h/4'h/5'h/6'h 12'w x 2'h/3'h/4'h/5'h/6'h 14'w x 2'h/3'h/4'h/5'h/6'h 16'w x 2'h/3'h/4'h/5'h/6'h 18'w x 2'h/3'h/4'h/5'h/6'h 20'w x 2'h/3'h/4'h/5'h/6'h

## Certain shapes and sizes available for rent!







## Furnels

Versatile Formulate® Funnels transform any environment through form, fabric and lighting. Formulate Funnels have an hourglass shape, come in 20', 16' and 12' heights and have 8' diameters at the top and 3 1/2' diameters at the bottom. Funnels feature a heavy-duty, wooden base and silver brushed coated truss interior to create a dynamic, towering structure that commands attention. Fabric graphics feature a zipper at the top and a silicone edge at the bottom for

#### FORMULATE FUNNELS



20' FUNNEL



16' FUNNEL R







12' FUNNEL



16' FUNNEL



Silicone edge at the bottom of the graphic for easy assembly











Mix and match the Formulate® line of towers to add architecture and drama to any event or interior space. Cylindershaped, Rectangular-shaped and Shield-shaped towers come in 12', 10' and 8' heights and 3' square/diameters at the tops and bottoms. They combine the latest developments in fabric printed technology with aluminum tube frames to add dimension, décor and sculpture to any event, stage set, tradeshow booth or interior space. Custom sizes also available.

#### FORMULATE TOWERS



| size     | name                        | code      | assembled dimensions        |
|----------|-----------------------------|-----------|-----------------------------|
| 3' x 12' | Four Sided Tower 01         | COL-01    |                             |
| 3' × 10' | Four Sided Tower 02         | COL-02    | 36"w x 120"h x 36"d         |
| 3' x 8'  | Four Sided Tower 03         | COL-03    |                             |
| 3' x 12' | Backlit Four Sided Tower 01 | COL-01-BL |                             |
| 3' × 10' | Backlit Four Sided Tower 02 | COL-02-BL | 36"w x 120"h x 36"d         |
| 3' x 8'  | Backlit Four Sided Tower 03 | COL-03-BL | <u>⊚</u> 36"w x 96"h x 36"d |



12' FOUR SIDED TOWER



10' FOUR SIDED TOWER



8' FOUR SIDED TOWER



12' BACKLIT **FOUR SIDED TOWER** 



10' BACKLIT **FOUR SIDED TOWER** 



8' BACKLIT FOUR SIDED TOWER









## Towers

Mix and match the Formulate line of towers to add architecture and drama to any event or interior space. Cylinder, Rectangular and Shield-shaped towers come in 12', 10' and 8' heights and 3' square/diameters at the tops and bottoms.

| size | name              | code         | assembled dimensions               |
|------|-------------------|--------------|------------------------------------|
| 10'h | Tower 02          | TOWER-02     | <u>ெ</u> 60.15"w x 120"h x 54.48"d |
| 12'h | Shield Tower 03   | SHD-TOWER-03 | <u>ெ</u> 35.92"w x 144"h x 59.42"d |
| 10'h | Shield Tower 02   | SHD-TOWER-02 | <u>ெ</u> 36"w x 120"h x 59.5"d     |
| 8'h  | Shield Tower 01   | SHD-TOWER-01 | <u>ெ</u> 35.92"w x 96"h x 59.42"d  |
| 12'h | Cylinder Tower 01 | CYL-01       | <u>ര</u> ്വ 36"w x 144"h x 36"d    |
| 10'h | Cylinder Tower 02 | CYL-02       | <u>ெ</u> 36"w x 120"h x 36"d       |
| 8'h  | Cylinder Tower 03 | CYL-03       | ്വ് 36"w x 9"h x 36"d              |







12' SHIELD TOWER



10' SHIELD TOWER



8' SHIELD TOWER





12' CYLINDER TOWER 10' CYLINDER TOWER 8' CYLINDER TOWER











# Encklit Ring Tower

The Formulate® Backlit Ring Tower is a commanding structure that will help your message and brand stand out. This glowing structure stands just over 14ft tall and is approximately 10ft wide.

### Details

state-of-the-art 30mm aluminum tube frame with snap button assembly





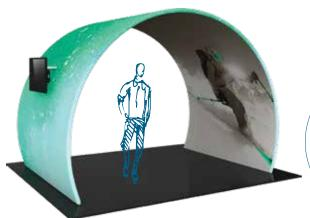







Arches

Formulate® Arches add architecture and design to any event or interior space! Easily create and define a stunning entryway, focal point or stage set at your next tradeshow or event. Custom sizes also available.





overhead perspective

ARCH 01 12'

- 8' tall, spans 11 1/2' wide, 8' deep at the bases
- two monitor mounts\* are included, externally facing, adding a bonus opportunity to display messaging & branding
- shown in a 12' space

| name    | code    | assembled dimensions                 |
|---------|---------|--------------------------------------|
| Arch 01 | ARCH-01 | <u>ര</u> _ 136.56"w x 95.31"h x 92"d |

ARCH 02 10'

- 7 2/3' tall, spans 9 1/2' wide and is nearly 5' deep at the bases
- shown in a 10' space


| name    | code    | assembled dimensions               |
|---------|---------|------------------------------------|
| Arch 02 | ARCH-02 | <u>ര</u> ്വ 114"w x 91.83"h x 58"d |



ARCH 03 20'

- 11 1/2' tall, spans 19 1/2' wide and is 8' deep at the bases
- fits perfectly in a 20'  $\times$  20' island space shown in a 20' space

| name    | code    | assembled dimensions             |
|---------|---------|----------------------------------|
| Arch 03 | ARCH-03 | <u>ெ</u> 229.58"w x 136"h x 96"d |



ARCH 06 17'

- 12 1/2' tall, spans 17' wide and 5'4" deep
- three dimensional shape for added impact

| name    | code    | assembled dimensions |
|---------|---------|----------------------|
| Arch 06 | ARCH-06 | <u></u>              |




ARCH 07 10'

- 7 1/2' tall, spans 10' wide and 4' 7/8" deep

| name    | code    | assembled dimensions              |
|---------|---------|-----------------------------------|
| Arch 07 | ARCH-07 | <u>@_</u> 121"w x 90.5"h x 58.5"d |

## Conference Walls & Rooms

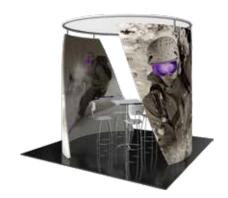
Ergonomically designed, Formulate® walls combine the latest developments in fabric printed technology with gently curved 50mm aluminum frames to create private, cozy and stylish conference areas within any space.



C-SHAPED WALL

- 7' tall at 7'4" diameter

| name          | code   | assembled dimensions           |
|---------------|--------|--------------------------------|
| C-shaped wall | C-WALL | <u>ெ</u> 89.59"w x 84"h x 60"d |



#### **CONFERENCE WALL\***

- features two fabric walls and a sheer fabric canopy
- large enough to house a small table and four chairs


| name            | code      | assembled dimensions   |
|-----------------|-----------|------------------------|
| Conference wall | C-WALL-02 | <u>○</u> 108"w x 102"h |



CHIP-SHAPED WALL\*

- potato chip shaped structure that stands 8' tall and is  $9^{\prime}3^{\prime\prime}$  wide


| name             | code      | assembled dimensions           |
|------------------|-----------|--------------------------------|
| Chip-shaped wall | CHIP-WALL | <u>ெ</u> 111"w x 96"h x 61.9"d |



#### CHIP-SHAPED WALL\*

- curved conference room divider that stands  $6^{\prime}4^{\prime\prime}$  tall and is  $9^{\prime}5^{\prime\prime}$  wide

| name                | code         | assembled dimensions    |
|---------------------|--------------|-------------------------|
| Chip-shaped wall 02 | CHIP-WALL-02 | <u>ெ</u> 111"w x 75.6"h |





#### SURF\*

- C-shaped multimedia display that stands 11'4" tall with a width of 7'7"
- curved shape sustained by supporting legs
- monitor mounts included

| name            | code      | assembled dimensions       |
|-----------------|-----------|----------------------------|
| Surf video wall | SURF-WALL | 92"w x 136.69"h x 120.93"d |



#### TREE HOUSE



- cylinder-shaped space perfect for meetings, graphical displays, projected presentations, a theater setting
- 15' in diameter, 8' tall and features two 7' tall doorways, encouraging traffic flow

| name           | code           | assembled dimensions    |
|----------------|----------------|-------------------------|
| Tree house roo | m TREEHOUSE-RM | <u>ര</u> ് 180"w x 96"h |

















# Impactful & Sophisticated

Hybrid Pro™ Modular exhibits are versatile, striking and reconfigurable displays that combine quality aluminum extrusion frames with vibrant push-fit fabric graphics to create sophisticated exhibits perfect for tradeshow and event applications.



- uniquely designed exhibit backwalls and counters feature heavy-duty aluminum frames and push-fit fabric graphics
- accents include tables, monitor mounts, interior LED lighting and more
- 10' x 20' Inline displays reconfigure to 10'x10' versions, increasing the value and investment
- counters can be mixed and matched, and used for non-tradeshow applications
- frames and graphics are quality manufactured in North America

Details



easy-to-apply push-fit fabric



add a counter - the perfect addition to any Hybrid Pro backwall display









# 10' Exhibit Lits









**Hybrid Pro™ Modular** 

Hybrid Pro counter tops are available in your choice of

















| name   | code    | assembled dimensions                   |
|--------|---------|--|
| Kit 01 | HP-K-01 | <u>ெ</u> 111.25"w x 94.75"h x 34.75"d  |
| Kit 02 | HP-K-02 | <u>O_</u> 115.63"w x 94.5"h x 42.88"d  |
| Kit 03 | HP-K-03 | <u>ெ</u> 111.63"w x 94.75"h x 30.38"d  |
| Kit 04 | HP-K-04 | <u>@</u> _ 114.13"w x 94.5"h x 33.25"d |
| Kit 05 | HP-K-05 | <u>ெ</u> 114.13"w x 94.5"h x 19.63"d   |
| Kit 06 | HP-K-06 | <u>ட</u> ி 118.63"w x 94.75"h x 29.5"d |

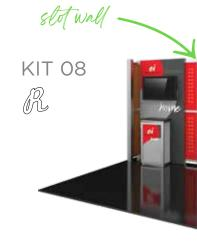








# 10' Exhibit Lits

















| name   | code    | assembled dimensions                 |
|--------|---------|--------------------------------------|
| Kit 07 | HP-K-01 | 115.25"w x 95.63"h x 79.25"d         |
| Kit 08 | HP-K-02 | (a) 114.13"w x 94.5"h x 19.63"d      |
| Kit 21 | HP-K-03 | ்டு 118.55"w x 95.45"h x 1.75"d      |
| Kit 24 | HP-K-04 | 114.76"w x 95.45"h x 70.2"d          |
| Kit 27 | HP-K-05 | 116.14"w x 94.45"h x 33.17"d         |
| Kit 30 | HP-K-06 | <u>ெ</u> 118.36"w x 95.45"h x 30.2"d |







# 20° Exhibit Lits















are available in your choice of









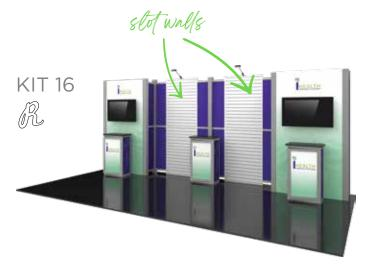








## 20' Exhibit Lits











| name   | code    | assembled dimensions              |
|--------|---------|-----------------------------------|
| Kit 09 | HP-K-09 | (a) 228.38"w x 94.75"h x 40.13"d  |
| Kit 10 | HP-K-10 | (a) 229.25"w x 94.5"h x 42.88"d   |
| Kit 11 | HP-K-11 | (a) 222.75"w x 94.75"h x 19.63"d  |
| Kit 13 | HP-K-13 | (a)_ 232.25"w x 94.5"h x 19.63"d  |
| Kit 14 | HP-K-14 | (a)_ 225.13"w x 94.75"h x 41.69"d |
| Kit 15 | HP-K-15 | (a)_ 233.38"w x 95.63"h x 78.75"d |
| Kit 16 | HP-K-16 | (a)_ 232.38"w x 94.5"h x 37.5"d   |
| Kit 22 | HP-K-22 | (a) 234.69"w x 95.45"h x 1.75"d   |
| Kit 25 | HP-K-25 | (a) 221.19"w x 95.45"h x 68.92"d  |
| Kit 28 | HP-K-28 | (a) 231.69"w x 95.45"h x 32.48"d  |
| Kit 31 | HP-K-31 | (a) 236.47"w x 95.45"h x 33.58"d  |







Hybrid Pro™ Modular island exhibit kits provide an unparalleled dynamic that elevates and accentuates a message and brand, but also maximizes the return on tradeshow investment. Hybrid Pro Modular offers a collection of 20' x 20' exhibit kits and custom solutions. Heavy-duty aluminum extrusions are coupled with vibrant graphics to create sophisticated, commanding and unforgettable island spaces. All displays and graphics are made in North America.



KIT 17 / 17B\*





- 15'9" tall 20' x 20' island display
- heavy-duty aluminum extrusion tower frame couples with seamless push-fit SEG fabric graphics
- kit 17B does not include the standalone foreground kiosk









HP-K-17

HP-K-17

HP-K-17-B

HP-K-17-B




#### **KIT 18\***



- 11'10" tall square shaped island display
- square-shaped, heavy-duty aluminum extrusion frame coupled with seamless
- accessible storage and locking door





| name              | code                 | assembled dimensions                     |
|-------------------|----------------------|--|
| Kit 17<br>Kit 17B | HP-K-17<br>HP-K-17-B | (a)                                      |
| Kit 18            | HP-K-18              | <u>ര</u> ്പ 153.5"w x 141.75"h x 153.5"d |







### Impressive, turnkey island exhibit solutions!




#### **KIT 19\***



- 15'9" tall island display
- heavy-duty aluminum extrusion frame coupled with seamless push-fit SEG fabric graphics
- features two semi-private meeting alcoves with curved frosted plex infill
- storage room features white laminate panels, locking door & monitor mount





Isometric View

Overhead Vie



No rigging! Freight ship!

#### KIT 20\*



- stands approximately 14' tall and features a 12'd  $\times$  4'h circular ring structure, laminated wood structures and fabric graphic walls
- single-sided dye-sublimated push-fit fabric graphics with hook & loop on perimeter
- four internally facing shelving areas feature three 24" x 24" shelves each





Isometric View

Overhead View

| name   | code    | assembled dimensions               |
|--------|---------|------------------------------------|
| Kit 19 | HP-K-19 | (a) 235.62"w x 189"h x 200.75"d    |
| Kit 20 | HP-K-20 | (a) 212.87"w x 163.37"h x 212.37"d |







### No rigging required!



#### KIT 23\*

- 14'4" tall 20' x 20' island display
- 14'w x 2'h top rectangular structure is tubular & features pillowcase fabric
- centered rectangular structure features power stretch push-fit fabric graphic
- aluminum extrusion tower and display walls
- 6.5'w x 8'h walls feature shelves, monitor mounts & seamless push-fit fabric





Isometric View



#### KIT 26\*

- 12'6" tall 20' x 20' island display
- 12'w x 3'h top rectangular structure is tubular & features pillowcase
- 8'h walls feature a monitor mount, closet area & seamless push-fit fabric graphics





| name   | code    | assembled dimensions              |
|--------|---------|-----------------------------------|
| Kit 23 | HP-K-23 | (a) 244.33"w x 171.5"h x 168"d    |
| Kit 26 | HP-K-26 | ்_ 146.22"w x 143.41"h x 146.22"d |









### Add counters for reception & extra storage space!



#### **KIT 29**

- 12'4" tall 20' x 20' island display
- 13'w x 3'h x 4'd header structure is tubular & features pillowcase fabric graphics
- 8'w  $\times$  8'h tower/closet features a shelving & seamless push-fit fabric graphics
- 4'w x 8'h kiosks feature Modulate magnetic tube frame walls & shelving





Isometric View

Overhead View



No rigging required!

#### KIT 32\*

- 11'5" tall 20' x 20' island display
- 19'w x 3'h x 12'd oval header structure is tubular & features pillowcase fabric graphics
- 5'w x 8'h closet features accessible storage, shelving & seamless push-fit fabric graphics
- two, 2.5'w x 8'h walls feature shelves perfect for putting products on display
- 5'w x 8'h wall features monitor mount for presentations & demonstrations





Isometric Viev

Overhead View

| name   | code    | assembled dimensions                   |
|--------|---------|--|
| Kit 29 | HP-K-29 | (a) 279.19"w x 149.96"h x 53.54"d      |
| Kit 32 | HP-K-32 | <u>ெ</u> 279.19"w x 149.96"h x 53.54"d |







## Add a Counter!



#### COUNTER 01

- white laminate cabinet with fabric graphic on the front, opaque or backlit



#### **COUNTER 12**

- white laminate cabinet with vinyl graphic (-01-B) or fabric graphic (-12), available opaque or backlit



#### COUNTER 02

- white laminate cabinet with fabric graphic on the front, opaque or backlit



#### COUNTER 09

- white laminate cabinet with UV graphic on the front, opaque or backlit



#### COUNTER 10

- white laminate cabinet with UV graphic on the front, opaque or backlit

Select Hybrid Pro counter bodies come in white; other colors









designer white

r fus ma



REC-53

Counter 10







64"w x 37.5"h x 30"d

## Add a Counter!



#### COUNTER 03

- 39.38"w x 36.63"h x 15.75"d
- white laminate panel cabinet with UV graphic on the front and laminate top



#### COUNTER 04

- 74.6"w x 36.61"h x 26.16"d
- white laminate panel cabinet with UV graphic on the front and laminate top



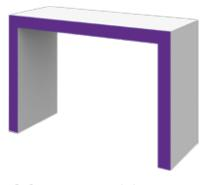
#### **COUNTER 11**

- 71.06"w x 36.61"h x 32.72"d
- white laminate panel cabinet with UV graphic on the front and laminate top



#### **COUNTER 13**

- 47.25"w x 39.37"h x 23.15"d
- 4ft wide, open white laminate counter



#### **COUNTER 14**

- 59.06"w x 39.37"h x 23.15"d
- 5ft wide, open white laminate counter
- vinyl can be applied to add color

are available in your choice of four color options









| name       | code   | assembled dimensions                 |
|------------|--------|--------------------------------------|
| Counter 03 | HPC-03 |                                      |
| Counter 04 | HPC-04 | <u></u> 74.6"w x 36.61"h x 26.16"d   |
| Counter 11 | RCK-06 | <u>(</u> 71.06"w x 36.61"h x 32.72"d |
| Counter 13 | HPC-13 | (a) 47.25"w x 39.37"h x 23.15"d      |
| Counter 14 | HPC-14 | (a) 59.06"w x 39.37"h x 23.15"d      |















# Contemporary & Impressive

Make a strong and lasting impression in an interior environment or at your next trade show or event with Vector Frame™ Modular Displays and structures. Wow any audience with the clean, contemporary appearance of this system.



- innovative and displays will captivate and WOW your audience
- feature durable, easy-to-assemble aluminum extrusion frames and push-fit fabric graphics
- can be reconfigured and customized to create completely tailored solutions



Detrils

aluminum extrusion frame easy to assemble



easy-to-apply push-fit fabric graphics



add a counter - the perfect addition to any Vector Frame display






# Eye-catching light boxes

#### VECTOR FRAME ESSENTIAL LIGHT BOXES

These sophisticated light boxes have superior aesthetic and assembly qualities and require no tools for assembly! Simply slide each frame piece together, apply the push-fit fabric graphics and plug in. LED lighting comes pre-attached to the frame and swivel lock feet give added stability. These displays are ideal for retail, interior and event environments.





frame easily assembles



lights come preattached to the frame



easy-to-apply push-fit graphics

### Details

- light boxes feature sleek, scratch-resistant white aluminum frames with swivel feet
- LED light strips are pre-attached to the top and bottom of the frame
- includes choice of single or double-sided push-fit INTENSITY backlit fabric graphic
- includes 6' power cord
- comes with reusable cardboard box with handle
- easy to assemble

## perfect for retail stores, airports, restaurants and more!

### Size Options

| name         | code           | graphic<br>width | graphic<br>height | assembled dimensions                 |
|--------------|----------------|------------------|-------------------|--------------------------------------|
| Rectangle 01 | VF-ESS-LB-R-01 | 33.88"           | 71.88"            | <u>ര</u> ്_ 36"w x 72.75"h x 15.75"d |
| Rectangle 02 | VF-ESS-LB-R-02 | 35.88"           | 95.88"            | ്ര_ 36"w x 96.75"h x 15.75"d         |
| Rectangle 03 | VF-ESS-LB-R-03 | 47.88"           | 71.88"            | (a)                                  |
| Rectangle 04 | VF-ESS-LB-R-04 | 47.88"           | 95.88"            | (a)                                  |
| Square 01    | VF-ESS-LB-S-01 | 95.88"           | 95.88"            | ്ര_ 96"w x 96.75"h x 15.75"d         |
| Rectangle 05 | VF-ESS-LB-R-05 | 119.88"          | 95.88"            | <u>ெ</u> 120"w x 96.75"h x 15.75"d   |
| Rectangle 06 | VF-ESS-LB-R-06 | 244.13"          | 100.5"            | (a) 240.5"w x 97"h x 15.75"d         |





# Illuminating & Striking


#### **VECTOR FRAME MASTER LIGHT BOXES**

### Details

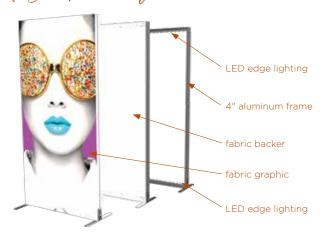
- banners feature 2" aluminum extrusion frames and push-fit silicone-edge fabric graphics
- light boxes feature 4" aluminum extrusion frames with new & improved LED edge lighting & push-fit INTENSITY backlit fabric graphics
- single and double-sided graphics offered
- come in OCE, OCS, OCH or OCL hard shipping cases

### Size Options

| name         | code                  | graphic<br>width | graphic<br>height | assembled dimensions                     |
|--------------|-----------------------|------------------|-------------------|--|
| Rectangle 01 | VF-R-01<br>VF-LB-R-01 | 35.31"           | 47.125"           | <u>ര</u> _ 36.3"w x 47.49"h x 19.69"d    |
| Rectangle 02 | VF-R-02<br>VF-LB-R-02 | 35.31"           | 70.75"            | <u>⊚</u> _ 36.3"w x 71.12"h x 19.69"d    |
| Rectangle 03 | VF-R-03<br>VF-LB-R-03 | 47.125"          | 70.75"            | <u>o_</u> 48.11"w x 71.12"h x 19.69"d    |
| Rectangle 04 | VF-R-04<br>VF-LB-R-04 | 47.125"          | 94.375"           | <u>o</u> 48.11″w x 94.74″h x 19.69″d     |
| Rectangle 05 | VF-R-05<br>VF-LB-R-05 | 118"             | 94.375"           | <u>റ്</u> വ 118.98"w x 94.74"h x 19.69"d |
| Rectangle 06 | VF-R-06<br>VF-LB-R-06 | 35.68"           | 94.38"            | (a)_ 35.7"w x 94.74"h x 19.69"d          |
| Rectangle 07 | VF-R-07<br>VF-LB-R-07 | 236.13"          | 94.38"            | ்டு 236.5"w x 94.74"h x 19.69"d          |
| Rectangle 08 | VF-R-08<br>VF-LB-R-08 | 355.19"          | 94.38"            | (a)_ 355.19"w x 94.74"h x 19.69"d        |
| Square 01    | VF-S-01<br>VF-LB-S-01 | 35.31"           | 35.31"            | (a)_ 36.3"w x 35.68"h x 19.69"d          |
| Square 02    | VF-S-02<br>VF-LB-S-02 | 47.125"          | 47.125"           | (O)_ 48.11"w x 47.49"h x 19.69"d         |
| Square 03    | VF-S-03<br>VF-LB-S-03 | 70.75"           | 70.75"            | (A) 71.73"w x 71.12"h x 19.69"d          |
| Square 04    | VF-S-04<br>VF-LB-S-04 | 94.375"          | 94.375"           | (a) 95.35″w x 94.74″h x 19.69″d          |



### light Box Assembly











## 10° Exhibit Lits

Stand apart from the competition with a clean, sophisticated 10' x 10' or 10' x 20' Vector Frame™ Master exhibit kit. These graphic mural kits feature square-cornerextrusion frames and push-fit fabric graphics that cover the entire frame. Vector Frame Master kits are easy to assemble and disassemble.





















124

#### Vector Frame counter tops are available in your choice of four color options













| name   | code     | assembled dimensions                |
|--------|----------|-------------------------------------|
| Kit 02 | VF-K-02A | <u></u> 114.65"w x 94.5"h x 16.18"d |
| Kit 03 | VF-K-03  | (a) 112.66"w x 94.5"h x 28"d        |
| Kit 04 | VF-K-04A | <u></u> 114.65"w x 94.5"h x 22"d    |
| Kit 09 | VF-K-09A | <u>ര</u> _ 117″w x 102″h x 23″d     |
| Kit 10 | VF-K-10A | (a) 114″w x 98.7″h x 24.13″d        |
| Kit 11 | VF-K-11  | <u>ெ</u> 119.5"w x 102"h x 22.75"d  |

| name   | code    | assembled dimensions            |
|--------|---------|---------------------------------|
| Kit 13 | VF-K-13 | (i)_ 119.25"w x 102"h x 19.75"d |
| Kit 15 | VF-K-15 | ்டு_ 112"w x 95"h x 19.75"d     |
| Kit 16 | VF-K-16 | ் 116"w x 95"h x 21.75"d        |
| Kit 25 | VF-K-25 | இ_ 110.25"w x 94.49"h x 39.37"d |








## 20° Exhibit Lits

The innovative, contemporary and clean appearance of the Vector Frame™ Master line of exhibit kits will captivate your audience. Kits feature push-fit fabric graphics, easy-to-assemble extrusion frames, accent lighting, tables, literature accessories, monitor mounts and interior LED edge lighting where indicated. Customized kits are also available.









| name   | code     | assembled dimensions                  |
|--------|----------|---------------------------------------|
| Kit 05 | VF-K-05A | (a) 221.77"w x 94.5"h x 21.66"d       |
| Kit 07 | VF-K-07  | <u>ര</u> _ 223.35"w x 94.5"h x 28"d   |
| Kit 08 | VF-K-08A | <u>ത</u> _ 190.24"w x 94.5"h x 54"d   |
| Kit 17 | VF-K-17  | <u>ര</u> ് 221.25"w x 102"h x 27.75"d |







## 20° Exhibit Lits









| name   | code     | assembled dimensions                    |
|--------|----------|---|
| Kit 19 | VF-K-19A | <u>ര</u> ്. 221.77"w x 94.5"h x 21.66"d |
| Kit 22 | VF-K-22A | 223.35"w x 94.5"h x 28"d                |
| Kit 26 | VF-K-26  | <u></u>                                 |
| Kit 27 | VF-K-27  | <u>O_</u> 221.25"w x 102"h x 27.75"d    |



**OCH2 & OCE-2** wheeled molded cases included with each kit (p. 153-155)









## Add a Counter!





COUNTER 03







COUNTER 05 - features locking door and rigid sintra graphics



- features locking door and rigid sintra graphics



| name       | code   | assembled dimensions                    |
|------------|--------|---|
| Counter 01 | VFC-01 | <u>ര</u> ്ച 39.37"w x 36.61"h x 22.44"d |
| Counter 02 | VFC-02 | <u>ര</u> _ 55.13"w x 40.5"h x 22.5"d    |
| Counter 03 | VFC-03 | <u>ര</u> ്_ 38.5"w x 40.5"h x 19.88"d   |
| Counter 04 | VFC-04 | ്ര_ 31″w x 40.5″h x 19″d                |
| Counter 05 | VFC-05 | ്ര_ 39.76"w x 40.5"h x 22.75"d          |
| Counter 06 | VFC-06 | (a)                                     |
| Counter 07 | VFC-07 | ்டு_ 46"w x 40.5"h x 22.64"d            |

Vector Frame counter tops are available in your choice of four color options









black mahogany natural



counters come in OCH2 case









# Suspend & Captivate



Vector Frame™ push-fit fabric hanging light boxes are a premium range of illuminated, extrusion-based rectangular shapes.

Dominate any interior and trade show hall with a captivating hanging light box!









| size       | code          | assembled dimensions                   |
|------------|---------------|--|
| 10'w x 3'h | VF-LB-H-10-03 | ്ര_ 118.11″w x 35.43″h x 3.94″d        |
| 15'w x 3'h | VF-LB-H-15-03 | <u></u>                                |
| 20'w x 3'h | VF-LB-H-20-03 | <u></u>                                |
| 30'w x 3'h | VF-LB-H-30-03 | <u></u>                                |
| 40'w x 3'h | VF-LB-H-40-03 | (A) 472.44"w x 35.43"h x 3.94"d        |
| 10'w x 4'h | VF-LB-H-10-04 | <u></u>                                |
| 15'w x 4'h | VF-LB-H-15-04 | <u></u>                                |
| 20'w x 4'h | VF-LB-H-20-04 | <u>ര</u> _ 236.22"w x 47.24"h x 3.94"d |
| 30'w x 4'h | VF-LB-H-30-04 | <u>ര</u> _ 354.33"w x 47.24"h x 3.94"d |
| 40'w x 4'h | VF-LB-H-40-04 | <u></u>                                |

| size       | code          | assembled dimensions                 |
|------------|---------------|--------------------------------------|
| 10'w x 5'h | VF-LB-H-10-05 | <u>⊚</u> 118.11"w x 59.06"h x 3.94"d |
| 15'w x 5'h | VF-LB-H-15-05 | <u></u>                              |
| 20'w x 5'h | VF-LB-H-20-05 | <u>⊚</u> 236.22"w x 59.06"h x 3.94"d |
| 30'w x 5'h | VF-LB-H-30-05 |                                      |
| 40'w x 5'h | VF-LB-H-40-05 | (a) 472.44"w x 59.06"h x 3.94"d      |
| 10'w x 6'h | VF-LB-H-10-06 | (a) 118.11"w x 70.87"h x 3.94"d      |
| 15'w x 6'h | VF-LB-H-15-06 | (a) 177.17"w x 70.87"h x 3.94"d      |
| 20'w x 6'h | VF-LB-H-20-06 | (a) 236.22"w x 70.87"h x 3.94"d      |
| 30'w x 6'h | VF-LB-H-30-06 | 354.33"w x 70.87"h x 3.94"d          |
| 40'w x 6'h | VF-LB-H-40-06 | <u>⊚</u> 472.44"w x 70.87"h x 3.94"d |











# Sharp & Sophisticated

Vector  $Frame^{TM}$  Towers are superior interior displays that couple aluminum extrusion frames with push-fit SEG graphics. Illuminated and non-illuminated options available. Perfect for corporate events, concerts, stage sets, retail environments, tradeshows and more!

### comes in three different heights!



| size     | name             | code         | assembled dimensions                  |
|----------|------------------|--------------|---------------------------------------|
| 3' x 8'  | Tower 01         | VF-TWR-01    | <u>ெ</u> 35.97"w x 96.02"h x 35.97"d  |
| 4' x 8'  | Tower 02         | VF-TWR-02    | <u>⊚</u> 47.97"w x 96.02"h x 47.97"d  |
| 3' x 10' | Tower 03         | VF-TWR-03    | <u>ெ</u> 35.97"w x 120.02"h x 35.97"d |
| 4' x 10' | Tower 04         | VF-TWR-04    | <u>ெ</u> 47.97"w x 120.02"h x 47.97"d |
| 3' x 12' | Tower 05         | VF-TWR-05    | <u>ெ</u> 35.97"w x 144.02"h x 35.97"d |
| 4' x 12' | Tower 06         | VF-TWR-06    | <u>⊚</u> 47.97"w x 140.02"h x 47.97"d |
| 3' x 8'  | Backlit Tower 01 | VF-BL-TWR-01 | <u>ெ</u> 35.97"w x 96.02"h x 35.97"d  |
| 4' x 8'  | Backlit Tower 02 | VF-BL-TWR-02 | (a) 47.97″w x 96.02″h x 47.97″d       |
| 3' x 10' | Backlit Tower 03 | VF-BL-TWR-03 | (a) 35.97"w x 120.02"h x 35.97"d      |
| 4' x 10' | Backlit Tower 04 | VF-BL-TWR-04 | (a) 47.97" w x 120.02"h x 47.97"d     |
| 3' x 12' | Backlit Tower 05 | VF-BL-TWR-05 | (a) 35.97"w x 144.02"h x 35.97"d      |
| 4' x 12' | Backlit Tower 06 | VF-BL-TWR-06 | (a) 47.97" w X 140.02" h X 47.97" d   |

| size     | name                     | code            | assembled dimensions                     |
|----------|--------------------------|-----------------|--|
| 3' x 8'  | Monitor Tower 01         | VF-TWR-01-MM    | <u>ര</u> _ 35.97″w x 96.02″h x 35.97″d   |
| 4' x 8'  | Monitor Tower 02         | VF-TWR-02-MM    | (a)                                      |
| 3' x 10' | Monitor Tower 03         | VF-TWR-03-MM    | <u>ര</u> _ 35.97"w x 120.02"h x 35.97"d  |
| 4' x 10' | Monitor Tower 04         | VF-TWR-04-MM    | (a) 47.97" w x 120.02"h x 47.97"d        |
| 3' x 12' | Monitor Tower 05         | VF-TWR-05-MM    | <u>(0</u> 35.97"w x 144.02"h x 35.97"d   |
| 4' x 12' | Monitor Tower 06         | VF-TWR-06-MM    | (a) 47.97"w x 140.02"h x 47.97"d         |
| 3' x 8'  | Backlit Monitor Tower 01 | VF-BL-TWR-01-MM | (a) 35.97″w x 96.02″h x 35.97″d          |
| 4' x 8'  | Backlit Monitor Tower 02 | VF-BL-TWR-02-MM | (a) 47.97" w x 96.02"h x 47.97" d        |
| 3' x 10' | Backlit Monitor Tower 03 | VF-BL-TWR-03-MM | <u>(0</u> _ 35.97"w x 120.02"h x 35.97"d |
| 4' x 10' | Backlit Monitor Tower 04 | VF-BL-TWR-04-MM | (a) 47.97″w x 120.02″h x 47.97″d         |
| 3' x 12' | Backlit Monitor Tower 05 | VF-BL-TWR-05-MM | <u>(0</u> _ 35.97"w x 144.02"h x 35.97"d |
| 4' x 12' | Backlit Monitor Tower 06 | VF-BL-TWR-06-MM | (a) 47.97″w X 140.02″h X 47.97″d         |











# custom exhibits that create

### **CAPTIVATING ENVIRONMENTS**










UNIQUELY DESIGNED | CUSTOM BUILT



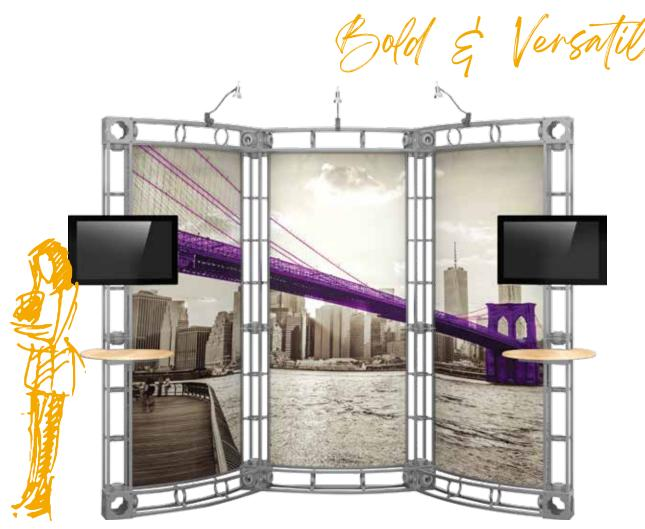













### Details

- bold, contemporary and industrial, Orbital Express™ Truss exhibits dominate the show floor
- reconfigurable exhibit backwalls, islands and counters feature a fixed number of parts and connectors
- NO TOOLS required for assembly! Simply twist & lock is all you have to do
- all Orbital Express Truss display pieces, fabric and UV graphics are made in North America
- custom solutions available



toolless assembly - twist & lock















## 10'x 10' Exhibit Lits

Orbital Express™ Truss features dozens of professionally designed "off the shelf" kits for a variety of booth sizes and configurations. Each kit comes complete with all the parts, fixtures and fittings you need to create a successful exhibit, including (depending on the kit) low voltage spotlights and adjustable tabletops. A benefit to this versatile system is that it enables you to reconfigure kits in multiple ways and combinations using the same parts. Orbital Express Truss can also be easily configured to fit your custom needs!











| name   | code     | assembled dimensions          |
|--------|----------|-------------------------------|
| Clio   | OR-K-CO1 | <u>ெ</u> 120"w x 96"h x 120"d |
| Luna   | OR-K-LU1 | <u>ெ</u> 120"w x 96"h x 120"d |
| Helios | OR-K-HE1 | <u>ெ</u> 120"w x 96"h x 120"d |
| Sirius | OR-K-SR1 | <u>⊚</u> 120"w x 96"h x 120"d |
| Lynx   | OR-K-LX1 | <u>○</u> 120"w x 96"h x 120"d |









134

## 10'x 20' Exhibit Lits

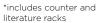






\*includes counter







| name     | code     | assembled dimensions            |
|----------|----------|---------------------------------|
| Luna     | OR-K-LU2 | <u>ര</u> ് 240"w x 96"h x 120"d |
| Orbea    | OR-K-OB1 | <u>ര</u> ് 240"w x 96"h x 120"d |
| Apex     | OR-K-AX1 | <u>ര</u> ് 240"w x 96"h x 120"d |
| Callisto | OR-K-CI1 | <u>ര</u> ് 240"w x 96"h x 120"d |












## 10'x 20' Exhibit Lits











| name      | code       | assembled dimensions             |
|-----------|------------|----------------------------------|
| Cepheus 2 | OR-K-CE1-2 | <u>ெ</u> 240"w x 96"h x 120"d    |
| Antares   | OR-K-AT1   | <u>ര</u> ്_ 240"w x 96"h x 120"d |
| Phoenix   | OR-K-PX1   | <u>ര</u> ്_ 240"w x 96"h x 120"d |
| Polaris   | OR-K-PR1   | <u>ര</u> _ 240"w x 96"h x 120"d  |











### 20'x 20' Island Lits

Orbital Express™ Truss features dozens of professionally designed "off the shelf" kits for a variety of booth sizes and configurations. Each kit comes complete with all the parts, fixtures and fittings you need to create a successful exhibit, including (depending on the kit) low voltage spotlights and adjustable tabletops. A benefit to this versatile system is that it enables you to reconfigure kits in multiple ways and combinations using the same parts. Orbital Express Truss can also be easily configured to fit your custom needs!




















| name   | code     | assembled dimensions     |
|--------|----------|--------------------------|
| Onyx   | OR-K-ON1 | <u>ര</u> ് 240"w x 240"d |
| Corvus | OR-K-CV1 | <u>ര</u> ് 240"w x 240"d |
| Zenit  | OR-K-ZE1 | <u>○</u> 240"w × 240"d   |

| name   | code     | assembled dimensions     |
|--------|----------|--------------------------|
| Aarhus | OR-K-AH1 | <u>⊚</u> 240"w x 240"d   |
| Gemini | OR-K-GE1 | <u>O</u> _ 240"w x 240"d |
| Canis  | OR-K-CA1 | <u>ര</u> _ 240"w x 240"d |













### 10'x 10' Hercules Lits

The Hercules line of Orbital Express™ Truss features basic backwalls and kits in a variety of sizes to suit a range of space needs. A benefit to this versatile system is that it enables you to reconfigure kits in multiple ways and combinations using the same parts. Simply add or subtract from any Hercules kit to create a new appearance for every event or tradeshow!

Truss counter tops are available in






















| Easily add an accessory wire c | op |
|--------------------------------|----|
| hanging rack to your kill      |    |













## 10'x 20' Hercules Lits









|  | name        | code      | assembled dimensions          |
|--|-------------|-----------|-------------------------------|
|  | Hercules 12 | OR-K-HC15 | <u>ெ</u> 240"w x 96"h x 120"d |
|  | Hercules 13 | OR-K-HC13 | <u>ெ</u> 240"w x 96"h x 120"d |
|  | Hercules 15 | OR-K-HC15 | ്രൂ 240"w x 96"h x 120"d      |



















## Accessorize

Accessories such as tabletops, shelves, literature holders and monitor mounts add functionality and options to your display. Truss tabletops and shelves come in four tabletop colors. No tools needed for assembly.

#### LAMINATE TABLETOPS



Laminate tabletops & shelving are available



### Placement of tables is your choice!

### TRUSS MONITOR MOUNTS R



#### **OPTI-MOUNT 1**

23"-42" LCD max weight = 50 lbs

| code     | assembled dimensions           |
|----------|--------------------------------|
| OR-SM-MB | <u>ര</u> _ 10"w x 8.86"h x 2"d |



32"-55" LCD max weight = 80 lbs

| code    | assembled dimensions       |
|---------|----------------------------|
| OR-M-MB | ்_ 17.6"w x 16.7"h x 1.6"d |



37"-70" LCD

max weight = 150 lbs

| code     | assembled dimensions             |
|----------|----------------------------------|
| OR-LG-MB | <u>ெ</u> 25.9"w x 16.7"h x 1.6"d |

#### INTERNAL SHELVING



- available in choice of four finishes
- 24" straight span, 36" straight span, and 46" straight span shelves available
- 45° curved and 90° curved shelves

#### LIT RACK



- note: rack may not fit into the standard kit packaging solution/molded case
- toolless attachment

| code   | assembled dimensions    |
|--------|-------------------------|
| OR-STG | ്ര_ 10"w x 8.86"h x 2"d |













# Add a Counter!

Truss Counters and Podiums have several attractive designs to choose from with a sleek plex top as an available option. Choose from four tabletop colors. Graphic options are also available for Truss Counters. No tools needed for assembly.







OVAL R



**RACETRACK** 



CURVE R

| name      | code    | assembled dimensions  |
|-----------|---------|-----------------------|
| Rectangle | OR-TC01 | @_ 46"w x 37"h x 28"d |
| Oval      | OR-TC02 | 46"w x 37"h x 28"d    |

| name      | code    | assembled dimensions |
|-----------|---------|----------------------|
| Racetrack | OR-TC03 | 46"w x 37"h x 28"d   |
| Curve     | OR-TC04 | (a)                  |

Truss counter tops are available ir your choice of four color options



# Add Functionality with a Rack

Orbital Express™ Truss Merchandising Racks add functionality and options to any Orbital Truss kit. Accessory options offer multiple configurations and no tools are needed for assembly. Accessory panels are an a la carte add on option for 10ft, 20ft and island Orbital kits. Horizontal support bar needed for proper connection.



#### WIRE RACK

- grid wall with hook brackets
- hook brackets sold separately
- supports approx. 8 lbs. per panel
- OR-24-MP-M mounts to verticals
- horizontal connector required to hang properly (sold separately)





#### HANGING RACK

- slot wall with hook brackets
- hook brackets sold separately
- supports approx. 8 lbs. per panel
- horizontal connector required to hang properly (sold separately)





### WIRE/HANGING RACK CONNECTOR

- required to mount wire and hanging rack
- includes quick lock truss connectors

 code
 assembled dimensions

 OR-24/36/46-SST
 ⑤ 6.19"w x 22.92"h x 1.37"d













nccessories










Impressive & Portable

Counters and kiosks can be used to accessorize any trade show, event or permanent space. With a variety of different counters and kiosks to choose from, mix and match to create the best-suited display.





#### HOPUP™ COUNTER



- collapsible display counter
- hook & loop applied fabric graphics
- includes clear internal shelf

code

assembled dimensions

HOP-CT-2

6 41.75"w x 39.69"h x 14.25"d





### EMBRACE™ COUNTER



- collapsible display counter

code

assembled dimensions

EMB-CT EMB-CT-BL

(a) 41"w x 40.5"h x 15.75"d





#### MODULATE™ COUNTER



- magnetic, tubular frame with snap buttons
- fabric graphic attaches via hook & loop around the frame & zips in the back
- internal shelf provides area to store materials

code

assembled dimensions

MOD-CNTR-M

6 31.5"w x 40"h x 23.5"d



# ounters & Charging

#### CAMPAIGN









- hook & loop PVC graphic
- strong & easy-to-clean plastic parts

| code  | assembled dimensions  |
|-------|---|
| CP-B3 | $\bigcirc$ 32"w x 34.5"h x 18.5"d (counter, not including canopy) |

#### **CHARGING TOWER**













black mahogany natural









- features 16 high-speed charging tips: (8) Micro USB for Android devices and (8) Apple 8-pin for Apple iPhone/iPad/Lightning devices
- features a circular fabric header for branding and an illuminated fabric

assembled dimensions code FMLT-CHRG-01 (a) 33.56"w x 86.81"h x 33.46"d

#### **PERCH**









- pole banner attachment for standard 6' or 8' wide tables
- hardware kit is universal for all height options
- table throw sold separately

| code    | width  | heights                                  | assembled dimensions               |
|---------|--------|--|------------------------------------|
| PERCH-6 | 74.75" | 18.75" (small), 44" (med), 68.5" (large) | <u>ര</u> 75.48"w x 70.6"h x 1.18"d |
| PERCH-8 | 99"    | 18.75" (small), 44" (med), 68.5" (large) | <u>ெ</u> 99.61"w x 70.6"h x 1.18"d |

#### CHARGING COUNTER



- 23.72"w x 41.54"h x 23.62"d
- features 8 high-speed charging tips: (4) Micro USB for Android devices and (4) Apple 8-pin for Apple iPhone/iPad/Lightning devices

| code                | assembled dimensions                 |
|---------------------|--------------------------------------|
| FMLT-CHRG-CNTR-01-G | <u>⊚</u> 23.72"w x 41.54"h x 23.62"d |

# Freestanding Tablet Stands

#### UNIVERSAL TABLET STAND



- security screws, allen key and bolts make the unit both
- base can be bolted to the floor for extra security
- features a telescopic, adjustable-height pole

| code     | assembled dimensions                    |
|----------|---|
| PAD21-04 | (a) 17.38"w x 28.06 - 49.81"h x 13.75"d |

#### TABLET STAND









- security screws and allen key make the unit both durable & theft resistant
- features a telescopic, adjustable-height pole
- small stand holds 7"-10.5" tablets
- large stand holds 10.5"-13" tablets

| code                | assembled dimensions                |
|---------------------|-------------------------------------|
| TABLET-STD-ESS-SH-S | (a) 14.5"w x 30" - 51.5"h x 14.5"d  |
| TABLET-STD-ESS-SH-L | (a) 14.5"w x 30.75" - 52"h x 14.5"d |



## **TENSION FABRIC IPAD STANDS**









- iPad holders (2nd, 3rd, 4th genand Air models)\*
- iPad stand 02 and 03 available for rent
- iPad stand 05 features a small monitor mount\*, holds 32" TV/32 lbs max

| name          | code          | assembled dimensions            |
|---------------|---------------|---------------------------------|
| ipad stand 02 | TABLET-STD-02 | (a) 20.2"w x 85.11"h x 23.7"d   |
| ipad stand 03 | TABLET-STD-03 | (a) 19.98"w x 64.34"h x 15.2"d  |
| ipad stand 04 | TABLET-STD-04 | (a) 26.26"w x 46.26"h x 22.64"d |
| ipad stand 05 | TABLET-STD-05 | <u>റ്</u> 30″w x 84″h x 23″d    |

\*Monitor and tablets not included.

# Liosks



#### FORMULATE® KIOSKS









- lightweight aluminum tube frames with stretch zipper pillowcase fabric graphic
- supports medium monitor\*

| name     | code          |
|----------|---------------|
| kiosk 01 | FMLT-KIOSK-01 |
| kiosk 02 | FMLT-KIOSK-02 |
| kiosk 03 | FMLT-KIOSK-03 |
| kiosk 04 | FMLT-KIOSK-04 |

assembled dimensions (OL 31.17"w x 94.84"h x 41.68"d

64.5"w x 96"h x 37.71"d

ெ 55.12"w x 95.93"h x 38.48"d

(a) 42.13"w x 96"h x 25.59"d

\*Monitors not included.



#### **FREESTANDING PORTABLE** MONITOR KIOSK

- max weight = 40 lbs



#### **FREESTANDING** MONITOR KIOSK

- large or medium monitor\*
- max weight = 40 lbs
- large holds 37-70" monitor
- comes with 1 OCE case
- available to rent



#### **FREESTANDING** MONITOR KIOSK W/ SHELF

- large holds 32-70" monitor
- shelf weight supports 15 lbs.



#### **FREESTANDING** SHELF

- three shelves support approx. 15 lbs each



#### VIBE MONITOR KIOSK

- comes with 1 OCH2 case
- available to rent

# add to your custom exhibit!

## **FREESTANDING** MONITOR KIOSKS









Freestanding monitor kiosks are perfect for conference rooms, court rooms, corporate office spaces, lobby areas and more. Kiosk bases are made with aluminum extrusion and come with a lifetime warranty.

freestanding portable monitor kiosk

freestanding monitor kiosk w/ shelf

freestanding shelf

vibe monitor kiosk

FREESTANDING-SPLIT-MM

PM4S3-MK-M/L

PM4S3-MK-M-MSHELF PM4S3-MK-L-MSHELF

PM4S3-MK-SHELF-UNIT

VB-MK-01

#### assembled dimensions

(i) 26.25"w x 75.25"h x 23.56"d

© 25.59"w x 70.98"h x 25.59"d

(a) 25.59"w x 75.25"h x 25.59"d

(OL 25.53"w x 70.98"h x 25.59"d

(a) 30"w x 78.38"h x 23.6"d

<sup>\*</sup>Monitors not included.

Liosks





KIOSK 02





#### **VECTOR FRAME MONITOR KIOSKS**









- single or double-sided graphics available
- can hold your choice of one or two monitors\*

| name             | code                       | assembled dimensions                   |
|------------------|----------------------------|--|
| monitor kiosk 01 | VF-MK-01-SS<br>VF-MK-01-DS | <u>്ര</u> 35.68"w x 94.49"h x 25.59"d  |
| monitor kiosk 02 | VF-MK-02-SS<br>VF-MK-02-DS | <u>ര</u> _ 47.49"w x 94.49"h x 25.59"d |

<sup>\*</sup>Monitors not included.



## TWIST 3 DISPLAY CABINET







- portable, collapsible, illuminated display cabinet
- heavy-duty plastic and 12 plexiglass window panels
- includes three integrated 14"w x 14"d shelves with three
- shelves hold max 15 lbs
- optional branded graphic panels (14.56" w x 19.88"h) are offered
- easily collapses and packs into portable carry bag

| name    | code    | assembled dimensions                   |
|---------|---------|--|
| twist 3 | TWIST-3 | <u>O</u> _ 16.25"w x 61.38"h x 16.25"d |



#### TWIST 4 DISPLAY CABINET







- portable, collapsible, illuminated display cabinet
- heavy-duty plastic and 16 plexiglass window panels
- includes four integrated 14"w x 14"d shelves with four overhead
- optional branded graphic panels (14.56"w x 19.88"h) are offered
- easily collapses and packs into portable carry bag

| name    | code    | assembled dimensions                 |
|---------|---------|--------------------------------------|
| twist 4 | TWIST-4 | <u>ெ</u> 16.25"w x 81.25"h x 16.25"d |

# Sign Stands

Easily display a graphic or message with a versatile and easy-to-assemble sign stand. We offer stands that feature adjustable posts, portrait and landscape sign configurations and more.

#### **ADVOCATE**

# ONIE VYBAR

- telescopic post offers variable height from 30.5"-48"
- aluminum sign holder holds 8.5"w x 11"h paper
- frame can be rotated 360 degrees or any desired angle
- chrome finish



## **SNAPPER STAND**





- stylish, easy snap-open 11"w x 17"h frame
- frame can be used in portrait and landscape configurations
- silver aluminum sign holder, post and base

name code assembled dimensions
snapper sign stand SNP-STAND ☐ 18.25"w x 40"h



# Sign Stands

#### **OBSERVE PRO**



- lightweight, snap-together info center with 12"dia. base
- stylish curved header & adjustable
- accepts 8.5"w x 11"h literature & graphic

| name        | code       | assembled dimensions |
|-------------|------------|----------------------|
| observe pro | OBS-LP-SYS | <u>ெ</u> 12"w x 48"h |

#### OBSERVE DELUXE



- stylish double-sided curved design
- holds two 24"w x 36"h bubble graphics
- recommended printing material: .040"-.125"
- elegant brushed silver
- sturdy steel base with removable and adjustable brochure pockets

| name           | code    | assembled dimensions               |
|----------------|---------|------------------------------------|
| observe deluxe | OBS-DLX | <u>ெ</u> 17.17"w x 74.5"h x 23.5"d |

## WEDGE





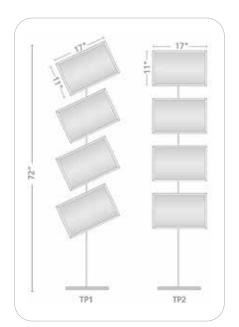


- combine multiple units for longer and taller displays
- graphic size is variable
- black only
- graphics not included

| name  | code    | assembled dimensions                |
|-------|---------|-------------------------------------|
| wedge | WED-1-B | <u>ெ</u> 11.88"w x 3.25"h x 15.25"d |







# TRAPPA POST





- choice of silver or black snap frames, large or small, landscape, portrait or diagonal
- front loading graphic mechanism makes graphic changes easy
- includes clear protective lenses
- sturdy aluminum posts and heavy domed steel plate ensure stability

# Literature Packs



#### ZEDUP 1

- 6 pocket rack
- can be stored or shipped loaded with literature
- comes in black or silver

| name    | code             | assembled dimensions                |
|---------|------------------|-------------------------------------|
| zedup 1 | ZD-1-B<br>ZD-1-S | <u>ெ</u> 10.88"w x 60.5"h x 14.38"d |



QUANTUM SINGLE-SIDED

- 4 pocket rack
- collapsible
- constructed from plastic for light weight

| name                    | code    | assembled dimensions             |
|-------------------------|---------|----------------------------------|
| quantum<br>single-sided | QNTM-SS | <u>ெ</u> 11.25"w x 54.5"h x 15"d |



# ZEDUP LITE

- 6 pocket rack

> folds flat!

- collapsible
- lightweight version of the  ${\sf ZedUp}$
- constructed from aluminum & plastic for reduced weight

| name       | code    | assembled dimensions         |  |
|------------|---------|------------------------------|--|
| zedup lite | ZD-LITE | (a) 14.63"w x 59"h x 11.13"d |  |



#### **OASIS**

- highly portable
- three arm collapsible bag dispenser
- shiny silver finish

| name  | code  |
|-------|-------|
| oasis | OASIS |





- sturdy EZ FOLDZ step stool
- 300 lb capacity
- folds flat for storage & transport
- blue only

| name       | code            |
|------------|-----------------|
| step stool | STEP-STOOL-BLUE |







# Slimline LED lighting



#### LED FLOOD

- low voltage 12 watt spotlight
- 17.16" long from end to end
- mounts to dovetails and extrusion channel
- comes in set of 2
- available in black only

| name      | code           |
|-----------|----------------|
| LED flood | LUM-LED4-ORL-B |



#### LED SPOT

- low voltage 5 watt slender spotlight
- 17.18" long from end to end
- mounts to banner stands
- available in black only

| name     | code         |
|----------|--------------|
| LED spot | LUM-LED3-ORL |
|          |              |



#### LED STRIP

- low voltage 12 watt
- 16.1" long from end to end
- mounts to dovetails and extrusion channel
- comes in set of 2
- available in black only

| name      | code           |
|-----------|----------------|
| LED strip | LUM-LED5-ORL-B |



#### LED EXHIBITION

- low voltage 12 watt spotlight
- 17.13" long from end to end
- mounts to extrusion channels
- comes in set of 2
- available in black only

| name           | code           |
|----------------|----------------|
| LED exhibition | LUM-LED6-ORL-B |



#### LUMINA 200 LED

- LED Lumina 200 floodlight
- uses multi cups chip on board (MCOB) light technology and features a slim profile
- LED rated for 20,000 continuous hour
- 19" long from end to end
- available in black or silver

|   | - |
|---|---|
| 1 |   |

name code

lumina 200 LED

LUM-LED2-ORL-B/S



#### LED ECO

- economy LED floodlight
- uses multi cups chip on board (MCOB) light technology and features a slim profile
- LED rated for 20,000 hours
- 12 wat
- 2.5 meter from transformer to light; 1.3 meter from outlet to transformer
- UL approved

| name    | code   |
|---------|--|
| LED eco | LUM-LED7-ORL-B (set of 2)<br>LUM-LED7-ORL-B-EXT (single) |



## LED LIGHT BATTERY PACK

- 8.5"h x 3"h x 2.5"d
- rechargeable battery pack provides electricity for hours
- compatible with quick charge 3.0 USB port, two 2.4 USB ports and U.S. & European AC
- comes in sturdy carry box

| name                   | code           |
|------------------------|----------------|
| LED light battery pack | BATTERY-PACK-1 |





# Lighting



#### ZOOM TENT LIGHT KIT



- compatible with Zoom Economy and Standard 10' & 20' Tents
- lights attach to Economy frames using magnets and Standard frames using hook & loop
- connect all lights together and plug into a single portable battery pack

| name                | code          |
|---------------------|---------------|
| zoom tent light kit | ZM-TNT-LED-01 |



#### UNIVERSAL LIGHT CLAMP KIT

- comes standard with the Lumina 1, 3, 4, 5, 6, 8 and allows our lights to fit a majority of banners, truss & panel kits
- UNI-LT-CLP50 comes only with bracket

| name                      | code                         |
|---------------------------|------------------------------|
| universal light clamp kit | UNI-LT-CLP30<br>UNI-LT-CLP50 |



#### SPT CASE

- EVA semi-rigid lighting case
- foam-lined padded compartments
- holds two Lumina 200 lights & power supply

| name     | code     |
|----------|----------|
| spt case | SPT-CASE |



#### LED FLOOD LIGHT

- 85-265 voltage, 42 watt LED Flood light (equivalent to 400 watt halogen)
- projects cool WHITE light
- angles to 120°
- UL approved

| name            | code      | assembled dimensions               |
|-----------------|-----------|------------------------------------|
| LED flood light | LED-FLOOD | <u>ര</u> _ 7.4"w x 9.44"h x 5.11"d |



#### MINI LED FLOOD LIGHT

- 10 watt LED Flood light
- projects cool WHITE or RGB spectrum light
- remote control provided with RGB version
- angles to 120°

|            | - UL approv             | /ed                                  |                                   |
|------------|-------------------------|--------------------------------------|-----------------------------------|
|            | name                    | code                                 | assembled dimensions              |
| The second | mini LED<br>flood light | LED-10W-FLOOD-RGB<br>LED-10W-FLOOD-W | <u>○</u> 4.49"w × 3.39"h × 3.98"d |
| 1000       |                         |                                      |                                   |

# use to illuminate fabric counters, furnels and columns



WARM WHITE

Features a warm white LED light output; good for lightcolored and neutral graphic prints. 3,000K



COOL WHITE

Features a cool LED light output; good for darker graphic prints. 6,000K



RGB

Features multi-pattern flashing RGB LED light output; RGB spectrum cannot be controlled.

## COLOR BLAST ACCENT LIGHTS

- 85-265 voltage, 13 watt LED blast light
- projects your choice of warm or cool WHITE, and a RGB spectrum flashing pattern
- 7"round x 7"h (when faceplate is flush with base and not angled)  $\,$
- angles to 60°
- UL approved

| name                      | code   |
|---------------------------|--|
| color blast accent lights | LED-WRM-WHT-BLAST<br>LED-COOL-WHT-BLAST<br>LED-RGB-BLAST |





It's critical to protect your tradeshow exhibit investment with a quality constructed transit and shipping case. An extensive selection of exhibit and display cases and crates to choose from that are all made in North America and are designed to house specific lines of exhibits and displays for maximum portability and protection during shipping.

## LIGHTING & ACCESSORY CASE



- ideal for lights and accessories
- secure straps help to ensure case will remain closed during transport

| name                      | code  | weight | assembled dimensions   |
|---------------------------|-------|--------|--|
| lighting & accessory case | OCA-2 | 8 lbs. | (a) interior: 32.81"w x 4.13"h x 13.75"d exterior: 34"w x 7"h x 15"d |

#### **BANNER STAND CASE**



- this expandable shipping case fits up to three swivel-foot banner stands with bags or one premium stand with bag
- also used for Formulate® Lite displays
- case fits all banners less than 47.5" wide

| name                    | code  | weight | assembled dimensions   |
|-------------------------|-------|--------|--|
| banner<br>stand<br>case | OCB-2 | 9 lbs. | (a) interior: 13.5"w x 30.29" - 45.14"h x 5"d exterior: 18.12"w x 34.49" - 54.24"h x 7.4"d |

## SMALL & LARGE GRAPHIC CASES



- premium latches for maximum strength
- built in wheels and easy-to-grip molded handle

| name               | code | weight  | assembled dimensions  |
|--------------------|------|---------|---|
| small graphic case | ocs  | 18 lbs. | (a) interior: 14"w x 39.81"h x 13.25"d<br>exterior: 18"w x 42.25"h x 16.5"d |
| large graphic case | OCL  | 20 lbs. | (interior: 14"w x 51.5"h x 13.25"d<br>exterior: 18"w x 55.13"h x 16.5"d     |



- the perfect expandable protective case for all Formulate® exhibit kits, hanging structures and more
- convenient lock guides for easier closure
- to use as a counter, simply separate the top and bottom and add the optional wood counter top, available in your choice of silver, black, mahogany or natural

| name               | code  | weight  | assembled dimensions   |
|--------------------|-------|---------|--|
| expandable<br>case | OCE-2 | 36 lbs. | (a) interior: 14"w x 40.75" - 65"h x 13.375"d<br>exterior: 16.75"w x 41.25" - 65.5"h x 16.75"d |











#### STANDARD WHEELED DISPLAY CASE







Optional counter top for OCE-2 & OCX are available









black mahogany natural

- premium latches for maximum strength
- optional wood counter top can be added in your choice of silver, black, mahogany or natural

| name                             | code | weight  | assembled dimensions  |
|----------------------------------|------|---------|---|
| standard wheeled<br>display case | осх  | 32 lbs. | o interior: 23.5"w x 35.75"h x 13.07"d<br>exterior: 26.73"w x 39.49"h x 17.05"d |

#### HOPUP-MEDIUM WHEELED CASE



- ideal for Hopup backwall displays (fits up to 4x3 hopup)
- built-in handle and wheels for easy transport

| name                         | code   | weight  | assembled dimensions   |
|------------------------------|--------|---------|--|
| hopup/medium<br>wheeled case | ОС-НОР | 17 lbs. | (a) interior: 13.5"w x 35.5"h x 13.5"d exterior: 15.5"w x 35.69"h x 17"d |

#### TROLLEY ROLLER



- lightweight trolley for Hopup™ and Embrace™ displays
- collapsible, plastic and easy to transport

| name           | code    | weight               | assembled dimensions                      |
|----------------|---------|----------------------|---|
| trolley roller | TROLLEY | holds 55<br>lbs. max | <u>ெ</u> 9.25"w x 20" - 46.63"h x 12.75"d |











#### LARGE DISPLAY CASES



#### OCH

- roto-molded case for exhibits, graphics & accessories
- secure reinforced straps help to ensure case will remain closed during transport
- strong yet lightweight

#### OCH2

- heavy-duty shipping and storage case
- ideal for Linear hybrid displays
- secure reinforced straps help to ensure case will remain closed during transport
- wheels and handles recessed

| name                 | code | weight  | assembled dimensions   |
|----------------------|------|---------|--|
| large display case   | ОСН  | 22 lbs. | (o)_ interior: 23.25"w x 7.63"h x 46.5"d<br>exterior: 26"w x 12"h x 50"d   |
| large display case 2 | OCH2 | 30 lbs. | (O)_ interior: 24.13"w x 12.25"h x 47.25"d<br>exterior: 29"w x 15"h x 52"d |

#### FREIGHT CASES



#### OCFM

- interlocking surface to enable two cases to be transported together
- maximum case depth = 8" allowing up to 8 flat panels per case
- can ship UPS/FedEx or Freight

#### OCF

- offers the same features and benefits of the OCT in a rectangular shape

#### OCF2

- molded stackable shipping crate 18" deep
- heavy-duty roller bearing recessed in bridge of case
- holds 18 layers of flat panels in horizontal direction

| name         | code | weight  | assembled dimensions   |
|--------------|------|---------|--|
| freight case | OCFM | 35 lbs. | on interior: 35.75"w x 9.75"h x 47.25"d exterior: 38"w x 15"h x 49"d |
| freight case | OCF  | 55 lbs. | (a) interior: 48"w x 19.75"h x 35.5"d exterior: 51"w x 24"h x 39"d   |
| freight case | OCF2 | 70 lbs. | on interior: 48"w x 18"h x 48"d exterior: 51"w x 23"h x 51"d         |

#### ORBITAL CURVED TRUSS CASE



- designed to handle national & international exhibit freight shipments
- offers maximum protection for your exhibit materials

| name                         | code | weight   | assembled dimensions  |
|------------------------------|------|----------|---|
| orbital curved<br>truss case | ост  | 138 lbs. | (a) interior: 43.5"w x 33"h x 47.25"d<br>exterior: 48"w x 42"h x 51"d |









